

BID DOCUMENTS FOR

OLD CHARLOTTE RD. WATERLINE REPLACEMENT

2023-042

BID NO. 2629

SEAL 17577

4/17/2024

ENGINEERING DEPARTMENT 635 ALFRED BROWN JR. COURT SW, POST OFFICE BOX 308 CONCORD, NORTH CAROLINA 28026-0308

SET #____

TABLE OF CONTENTS

SECTION I – BIDS, AGREEMENTS, AND NOTICES

BID ADVERTISEMENT/INVITATION TO BID	4
INSTRUCTION TO BIDDERS	6
DEBARRED FIRMS CERTIFICATION FORM	12
EXHIBIT A – BID FORM	13
EXHIBIT B – STANDARD FORM OF PERFORMANCE BOND	20
EXHIBIT C – SPECIAL PROVISIONS	22
NOTICE OF AWARD	53
NOTICE TO PROCEED	
STANDARD FORM OF CONSTRUCTION CONTRACT	55
EXHIBIT D – E-VERIFY	64
EXHIBIT E – TAX FORMS	65
EXHIBIT F – CERTIFICATE OF INSURANCE	66
PAY REQUEST FORM	
ENGINEERING'S APPLICATION FOR PAYMENT FORM	68
CONTRACT CHANGE ORDER	69
CERTIFICATE OF INFRASTRUCTURE COMPLETION	70
FIELD ORDER	71
NC SALES TAX REPORT	72
NORTH CAROLINA ONE CALL	73
SECTION II – GENERAL CONDITIONS	74
SEE City Webpage	
https://concordnc.gov/Portals/0/Concord/Departments/Engineering/Documents/Ol	
d%20Site%20Standards/10%2001%2005%20General%20Conditions%20Horizon	
tal.pdf?ver=D9zcv1hzhy5VHaHl1P4Ntg%3d%3d	
APPENDIX A – NCDOT ENCROACHMENT ACREEMENT	A - 1

SECTION I

BIDS, AGREEMENTS, AND NOTICES



BID ADVERTISEMENT/INVITATION TO BID

April 17, 2024

Project Title: Old Charlotte Rd. WL Replacement

Project No. 2023-042

Project Description: The 2023-042 Old Charlotte Rd. WL Replacement project consists of the

installation of approximately $1474 \pm linear$ feet of 14" HDPE water main, replacing the existing 12" water line for the purpose of improving the water

supply system.

Sealed Bids will be received by the City of Concord (Owner) at the address below. Please submit notarized bids in a sealed envelope by the bid opening time and date. All Bids must be in accordance with the Bidding Documents on file with the City of Concord Engineering Department. Bidders must be licensed contractors in the State of North Carolina. Bids will be received on a unit price basis. A Bid Bond must accompany each bid. The Successful Bidder will be required to furnish a Construction Performance Bond and a Construction Payment Bond as security for the faithful performance and the payment of all bills and obligations arising from the performance of the Contract. Contractor and all Subcontractors will be required to conform to the labor standards set forth in the Contract Documents. Owner reserves the right to reject any or all Bids, including without limitation the rights to reject any or all nonconforming, nonresponsive, unbalanced, or conditional Bids, and will award to lowest responsible Bidder taking into consideration quality, performance, and time specified in Bid Form for performance of Work. Owner also reserves the right to waive informalities.

Enrique A. Blat, PE Deputy City Engineer

Engineer: City of Concord Engineering Department

Alfred M. Brown Operations Center 635 Alfred Brown Jr Court SW

P O Box 308, Concord, NC 28026-0308

Contractors wishing to receive bid updates, and to be added to the bidders list, please register by sending an email to Noah Shaver, E.I. at shavertn@concordnc.gov. Registration for bidding requires the name of the company, physical address, email address, and telephone number. All communication regarding this bid will be done through email.

Bid documents are available free of charge from the City of Concord website at: https://www.concordnc.gov/Departments/Finance/Purchasing/RFPs-and-Bids

<u>Technical questions</u>: Contact Noah Shaver, EI, (<u>shavertn@concordnc.gov</u>) 704.920.5408.

The City of Concord Engineering Department will hold a **Prebid Meeting for this project on May 1**st, **2024 at 2:00 PM** in Conference Room C of the Alfred M. Brown Operations Center.

Bid Due Date: May 15, 2024 at 2:00 PM

Location: City of Concord, Alfred M. Brown Operations Center

635 Alfred Brown Jr Court SW, Concord, NC 28026

Conference Room C

(See attached map/directions)

MAP AND DIRECTIONS TO CITY OF CONCORD ALFRED M BROWN OPERATIONS CENTER



Directions from Charlotte

- Take I-77 north to I-85 north from Charlotte to Concord.
- From I-85 north, take exit 49 to the right towards Lowe's Motor Speedway.
- At the Lowe's Motor Speedway, turn left onto Highway 29 (Concord Pkwy) north.
- Keep going north while you pass the Wal-Mart shopping center on your right.
- Turn right at the light at the Chevrolet dealership onto Cabarrus Avenue.
- Turn right at the next traffic light at the Walgreens onto Hwy 601 South (bypass). (Hwy 601 S is also Warren C. Coleman Boulevard).
- Go straight through two traffic lights at Old Charlotte Road and Wilshire Avenue.
- Pass the Driving Range on your right.
- Turn right at the next traffic light at Alfred Brown Jr Court SW (green & white sign on right for the City of Concord Alfred M. Brown Operations Center).
- You will be on the entrance road into our complex.
- Follow signs to the left to Visitor Parking.
- Proceed to the front desk at the Administration Building and sign in with the receptionist.

INSTRUCTIONS TO BIDDERS

1. <u>DEFINED TERMS</u>. Terms used in these Instructions to Bidders are meanings assigned to them in the General Conditions and the Supplementary Conditions. An additional term is defined as follows:

Successful Bidder - The lowest, qualified, responsible, and responsive Bidder to whom Owner (on the basis of Owner's evaluation as herein provided) makes an award.

2. <u>COPIES OF BID DOCUMENTS</u>. Bid Documents may be obtained from the Owner via the link below for the City of Concord's website.

http://www.concordnc.gov/Departments/Finance/Purchasing/RFPs-and-Bids

Partial sets of Bid Documents will not be issued in response to requests by subject matter.

Complete sets of Bid Documents must be used in preparing Bids; neither Owner nor Engineer assumes any responsibility for errors or misrepresentations resulting from the use of incomplete sets of Quoting Documents.

Owner and Engineer, in making copies of Quoting Documents available on the above terms, do so only for the purpose of obtaining Bids for the Work and do not confer a license or grant for any other use.

- 3. <u>QUALIFICATIONS OF BIDDERS</u>. To demonstrate qualifications to perform the Work, Bidder may be required to submit written evidence on financial data, previous experience, present commitments, and other such data as may be requested by Owner or Engineer. Each Bid must contain evidence of Bidder's qualification to do business in the state where the Project is located, or Bidder must agree to obtain such qualification prior to award of the Contract.
- 4. EXAMINATION OF CONTRACT DOCUMENTS AND SITE. It is the responsibility of each Bidder, before submitting a Bid, to (a) thoroughly examine the Contract Documents, (b) visit the site to become familiar with local conditions that may affect cost, progress, performance, or furnishing of the Work, (c) consider federal, state, and local laws and regulations that may affect cost, progress, performance, or furnishing of the Work, (d) study and carefully correlate Bidder's observations with the Contract Documents, and (e) notify Engineer of all conflicts, errors, or discrepancies discovered by Bidder in the Contract Documents.
- 4.02. <u>Underground Facilities</u>. Information and data reflected in the Contract Documents with respect to underground facilities at or contiguous to the site are based upon information and data furnished to Owner and Engineer by owners of such underground facilities or others, and Owner and Engineer disclaim responsibility for the accuracy or completeness thereof unless it is expressly provided otherwise in the Supplementary Conditions.
- 4.03. <u>Additional Information</u>. Before submitting a Bid, each Bidder will, at Bidder's own expense, make or obtain any additional examinations, investigations, explorations, tests, and studies and obtain any additional information and data which pertain to the physical conditions (surface, subsurface, and underground facilities) at or contiguous to the site or otherwise which may affect cost, progress, performance, or furnishing of the Work and which Bidder deems necessary to determine its Bid for

performing and furnishing the Work in accordance with the time, price, and other terms and conditions of the Contract Documents.

On request 24 hours in advance, Owner will provide each Bidder access to the site to conduct such explorations and tests as each Bidder deems necessary for submission of a Bid. Bidder shall fill all holes and clean up and restore the site to its former condition upon completion of such explorations. Arrangements for site visits shall be made by calling the office of the Director of Engineering for the City of Concord at 704.920.5425.

- 4.04. <u>Easements</u>. The lands upon which the Work is to be performed, rights-of-way and easements for access thereto, and other lands designated for use by Contractor in performing the Work are identified in the Contract Documents. All additional lands and access thereto required for temporary construction facilities or storage of materials and equipment are to be provided by Contractor. Easements for permanent structures or permanent changes in existing structures are to be obtained and paid for by Owner unless otherwise specified in the Contract Documents.
- 4.05. <u>Unit Price Contracts</u>. Bidders must satisfy themselves of the accuracy of the estimated quantities in the Bid schedule by examination of the site and a review of the drawings and the specifications, including the addenda. After Bids have been submitted, the Bidder shall not assert that there was a misunderstanding concerning the quantities of work or the nature of the work to be done.
- 4.06. <u>Bidder's Representation</u>. The submission of a Bid will constitute an incontrovertible representation by Bidder that Bidder has complied with every requirement concerning examination of the Contract Documents and the site, that without exception the Bid is premised upon performing and furnishing the Work required by the Contract Documents, and that the Contract Documents are sufficient in scope and detail to indicate and convey understanding of all terms and conditions for performance and furnishing of the Work.
- 5. <u>INTERPRETATIONS AND ADDENDA</u>. All questions about the meaning or intent of the Quoting Documents and the Contract Documents shall be submitted to Owner in writing. Interpretations or clarifications considered necessary by Owner in response to such questions will be issued by Addenda mailed or delivered to all parties recorded by Engineer as having received the Quoting Documents. Questions received less than 10 days prior to the date for opening of Bids may not be answered. Only answers issued by Addenda will be binding. Oral and other interpretations or clarifications will be without legal effect.
- 6. BID SECURITY. Each Proposal must be accompanied by a deposit equal to 5% of the net price bid. This deposit may consist of cash, or a Cashier's Check issued by, or a Certified Check drawn on a Bank or Trust Company authorized to do business in North Carolina, or on a Bank insured by the Federal Deposit Insurance Corporation, or a U.S. Money Order, payable to the City of Concord or 5% Bid Bond in the form required by G.S. 143-129 as amended, issued by an Insurance Company authorized to do business in North Carolina, said deposit to be retained in the event of failure of the successful bidder to execute a formal contract within ten (10) days after award or to give satisfactory surety required. BID SECURITY MUST BE PROVIDED WITH THE BID PACKAGE IN A SEPARATE SEALED ENVELOPE FROM THE BID FORM AND OTHER REQUIRED DOCUMENTS.

The Bid security of the Successful Bidder (if so required) will be retained until such Bidder has executed the Agreement, furnished the required contract security (if so required), and met the other conditions of the Notice of Award, whereupon the Bid security will be returned. If the Successful Bidder fails to execute and deliver the Agreement and furnish the required contract security within the number of days set forth in the Bid Form, Owner may annul the Notice of Award and the Bid security of that Bidder will be forfeited. The Bid security (if so required) of other Bidders whom Owner believes to have a reasonable chance of receiving the award may be retained by Owner until the earlier of 7 days after the

Effective Date of the Agreement or the day after the last day the Bid remain subject to acceptance as set forth in the Bid Form, whereupon Bid security furnished by such Bidders will be returned. Bid security accompanying Bid which are deemed by Owner to be noncompetitive will be returned within 7 days after the designated Bid opening.

- 7. <u>CONTRACT TIMES</u>. The numbers of calendar days within which, or the dates by which, the Work is to be substantially completed and also completed and ready for final payment (the Contract Times) are set forth in the Bid Form.
- 8. LIQUIDATED DAMAGES. Provisions for liquidated damages, if any, are set forth in the Agreement.
- 9. <u>SUBSTITUTES OR "OR-EQUAL ITEMS</u>. Bidder's attention is directed to Article 6.5 of the General Conditions concerning substitutes and "or-equal" items. Where an item or material is specified by a proprietary name, it is done for the purpose of establishing a basis of quality and not for the purpose of limiting competition. The Engineer's intent is to consider alternative products which have the desired essential characteristics. The Engineer will consider any such products offered. Requests for acceptance of alternative products shall be made through Bidders quoting as prime Contractors. Acceptances for substitutions will not be granted directly to suppliers, distributors, or subcontractors. Pursuant to Section 133-3, General Statutes of North Carolina, the following procedures shall be used:

Bidders desiring to submit alternative product proposals for prior acceptance of the Engineers shall submit, in writing, such proposals from $\underline{n/a}$, until $\underline{n/a}$. Applications received after this time will not be reviewed. Each such request shall include the name of the material or equipment for which it is to be substituted and a complete description of the proposed substitute, including drawings, cuts, performance and test data, and other information necessary for an evaluation. A statement setting forth any changes in other materials, equipment, or other work that incorporation of the substitute would require shall be included. The Engineer shall consider and either accept or reject all alternative product proposals submitted.

If, by the close of the fifth day prior to the deadline for receiving Bid, the Engineer has accepted any alternative product proposals, the Quoting Documents shall be modified to include the alternative products. The Engineer shall publish the modification in an Addenda at least 5 days prior to the deadline for receiving Bids. The Engineer's decision of acceptance or rejection of a proposed substitute shall be final.

10. <u>SUBCONTRACTORS</u>, <u>SUPPLIERS</u>, <u>AND OTHERS</u>. If the Supplementary Conditions require the identity of certain Subcontractors, Suppliers, and other persons and organizations (including those who are to furnish the principal items of material and equipment) to be submitted to Owner in advance of a specified date prior to the Effective Date of the Agreement, the apparent Successful Bidder, and any other Bidder so requested, shall within 3 days after the opening submit to Owner the List of Subcontractors completed with all such Subcontractors, Suppliers, and other persons and organizations proposed for those portions of the Work for which such identification is required. The list shall be accompanied by an experience statement with pertinent information regarding similar projects and other evidence of qualification for each such Subcontractor, Supplier, person, or organization, if requested by Owner. If Owner or Engineer after due investigation has reasonable objection to any proposed Subcontractor, Supplier, or other person or organization, Owner may, before the Notice of Award is given, request the apparent Successful Bidder to submit an acceptable substitute without an increase in the Bid.

All Subcontractors shall be a licensed utility contractor in the State of North Carolina.

11. <u>BID FORM</u>. The Bid Form is bound in the Quoting Documents and shall not be removed therefrom. Bid Forms must be completed in ink.

Bids by corporations must be executed in the corporate name by the president or vice-president (or other corporate officer accompanied by evidence of authority to sign for the corporation). Bids by partnerships must be executed in the partnership name and signed by a partner. Bids by joint ventures shall be signed by each participant in the joint venture or by a representative of the joint venture accompanied by evidence of authority to sign for the joint venture.

The names of all persons signing shall be legibly printed below the signature. A Bid by a person who affixes to his signature the word "president", "secretary", "agent", or other designation without disclosing his principal may be held to be the Bid of the individual signing. When requested by Owner, evidence of the authority of the person signing shall be furnished.

All blanks in the Bid Form shall be filled. A Bid price shall be indicated for each unit price item listed therein, or the words "No Bid", "No Charge", "No Change", or other appropriate phrase shall be entered.

The Bid shall contain an acknowledgment of receipt of all Addenda; the numbers and dates of which shall be filled in on the Bid Form.

No alterations in Bids, or in the printed forms therefore, by erasures, interpolations, or otherwise will be acceptable unless each such alteration is signed or initialed by the Bidder; if initialed, Owner may require the Bidder to identify any alteration so initialed.

11.01. <u>Bid Pricing</u>. The Bidder shall complete the schedule of unit prices included in the Bid Form and shall accept all fixed unit prices listed therein.

The total Bid will be determined as the sum of the products of the estimated quantity of each item and the unit price Bid. The final Contract Price will be subject to adjustment according to final measured, used, or delivered quantities as provided in Article 9.7 of the General Conditions, and the unit prices in the Bid will apply to such final quantities except that unit prices will be subject to change by Change Order as stipulated in the Supplementary Conditions.

- 11.02. <u>Contingency</u>. The Contingency is to be added to the Bid price and is to be used for minor change order items. If the Contingency is to be used, a scope of work and price would be negotiated. The Contingency is for the sole use of Owner. A change order will be issued to delete any unauthorized portion of the Contingency.
- 12. <u>SUBMISSION OF BIDS</u>. Bids shall be submitted at the time and place indicated in the Invitation to Bid, or the modified time and place indicated by Addendum. Bids shall be enclosed in a sealed envelope or wrapping, addressed to:

The City of Concord
Enrique Blat, PE, Deputy City Engineer
P.O. Box 308
635 Alfred Brown Jr Court SW
Concord, North Carolina 28026-0308

Bids shall be marked with the name, license number, and address of the Bidder and shall be accompanied by the Bid security (if required) and other required documents. If the Bid is sent through the mail or other delivery system, the sealed envelope shall be enclosed in a separate envelope with the notation "BID ENCLOSED" on the face of it.

Each Bid envelope shall be identified on the outside with the words:

"BID FOR OLD CHARLOTTE RD. WL REPLACEMENT – 2023-042"

Bidder shall assume full responsibility for timely delivery at the location designated for receipt of Bids. Bids received after the time and date for receipt of Bids will be returned unopened.

One copy of all pages of the BID FORM must be submitted with the Bid, as well as a Bid Bond and Debarred Firms Certification Form.

Oral, telephone, facsimile, or telegraph Bids are invalid and will not receive consideration.

No Bidder may submit more than one Bid. Multiple Bids under different names will not be accepted from one firm or association.

A conditional or qualified Bid will not be accepted.

13. <u>MODIFICATION AND WITHDRAWAL OF BIDS</u>. Bids may be modified or withdrawn by an appropriate document duly executed (in the manner that a Bid must be executed) and delivered to the place where Bids are to be submitted at any time prior to the opening of Bids.

If, within 24 hours after Bids are opened, any Bidder files a duly signed, written notice with Owner and promptly thereafter demonstrates to the reasonable satisfaction of Owner that there was a material and substantial mistake in the preparation of its Bid, that Bidder may withdraw its Bid and the Bid security (if any) will be returned. Thereafter, that Bidder will be disqualified from further quoting on the Work to be provided under the Contract Documents.

14. <u>OPENING OF BIDS</u>. Bids will be opened at the office and at the discretion of the Director of Engineering and read aloud.

The procedure for opening Bids will follow guidelines issued by the State Building Commission dated December 10, 1990, and endorsed by the Consulting Engineers Council of North Carolina.

- 15. <u>BIDS TO REMAIN SUBJECT TO ACCEPTANCE</u>. All Bids will remain subject to acceptance for the number of days set forth in the Bid Form, but Owner may, in its sole discretion, release any Bid and return the security (if any) prior to that date.
- 16. <u>AWARD OF CONTRACT</u>. Owner reserves the right to reject any or all Bids, including without limitation the rights to reject any or all nonconforming, nonresponsive, unbalanced, or conditional Bids, and will award to lowest responsible Bidder taking into consideration quality, performance, and time specified in Bid Form for performance of Work. Owner also reserves the right to waive informalities.

In evaluating Bids, Owner will consider the qualifications of the Bidders, whether or not the Bids comply with the prescribed requirements, and such alternatives, unit prices, and other data, as may be requested in the Bid Form or prior to the Notice of Award.

Owner may consider the qualifications and experience of Subcontractors, Suppliers, and other persons and organizations proposed for those portions of the Work for which the identity of Subcontractors, Suppliers, and other persons and organizations must be submitted as provided in the Supplementary Conditions. Owner also may consider the operating costs, maintenance requirements, performance data, and guarantees of major items of materials and equipment proposed for incorporation in the Work when such data is required to be submitted prior to the Notice of Award.

Owner may conduct such investigations as Owner deems necessary to assist in the evaluation of any Bid and to establish the responsibility, qualifications, and financial ability of Bidders, proposed Subcontrac-

tors, Suppliers, and other persons and organizations to perform and furnish the Work in accordance with the Contract Documents to Owner's satisfaction within the prescribed time.

If the Contract is to be awarded, it will be awarded to the lowest Bidder whose evaluation by Owner indicates to Owner that the award will be in the best interests of Owner. If the Contract is to be awarded, Owner will give the Successful Bidder a Notice of Award within the number of days set forth in the Bid Form. The evaluation of Suppliers' or manufacturers' data submitted with the Bid, or submitted upon request prior to the Notice of Award, will include consideration of the following:

- Owner-required inventory of spare parts.
- Building design changes which would be required to accommodate the proposed materials and equipment.
- Installation requirements and related engineering, training, and operating costs.
- Experience and performance record of the Supplier or the manufacturer.
- Maintenance and frequency of inspections required to assure reliable performance of the equipment.
- Suppliers' or manufacturers' service facilities and availability of qualified field service personnel.
- Efficiency and related operating expense during the anticipated useful life of the equipment.
- 17. <u>CONTRACT SECURITY</u>. The General Conditions set forth Owner's requirements as to Performance and Payment Bonds (required). These Bonds shall be delivered to Owner with the executed Agreement.
- 18. <u>SIGNING OF AGREEMENT</u>. When Owner gives a Notice of Award to the Successful Bidder, it will be accompanied by two unsigned counterparts of the Agreement with all other written Contract Documents attached. Within the number of days set forth in the Bid Form, the Successful Bidder shall sign, leaving the dates blank, and deliver the required number of counterparts of the Agreement and attached documents to Owner with the required Bonds and power of attorney. Within 30 days thereafter, Owner shall execute all copies of the Agreement and other Contract Documents submitted by Contractor (Successful Bidder); shall insert the date of contract on the Agreement, Bonds, and power of attorney; and shall distribute signed copies as stipulated in the Agreement.

Should the Owner not execute the Contract within the period specified, the Successful Bidder may, by written notice, withdraw his signed Contract. Such notice or withdrawal shall be effective upon receipt of the notice by the Owner.

- 19. <u>SALES AND USE TAXES</u>. Provisions for sales and use taxes, if any, are set forth in the Supplementary Conditions.
- 20. RETAINAGE. Provisions concerning retainage are set forth in the Agreement.
- 21. <u>LAWS AND REGULATIONS</u>. Modifications, if any, to the General Conditions concerning Laws and Regulations are set forth in the Supplementary Conditions. Additional provisions, if any, concerning Laws and Regulations are set forth in the Agreement.
- 21.01. Collusive Bidding. In accordance with Section 112(c) of Title 23 USC, and G.S. 75-5(b)(7) of the State of North Carolina, the Contractor (Bidder), by submission and execution of this bid or Bid, certifies that he has not entered into any agreement, participated in any collusion, or otherwise taken any action in restraint of free competitive bidding or quoting in connection with his Bid on this project.

DEBARRED FIRMS CERTIFICATION FORM

Old Charlotte Rd. WL Replacement Project No. 2023-042

The undersigned hereby certifies that the firm of has suspended by the State of North Carolina or any agency or department thereof for conviction or is or any of the offenses enumerated in G.S. 133-27 nor will award subcontracts of any tier to firms been suspended for conviction or indictment of any of the offenses enumerated in G.S. 133-27.	
Name of Firm	
ATTEST	(SEAL)
Signature of Authorized Official	
Title	
	Sworn and subscribed before me this day of, 20
	Notary Public

EXHIBIT A – BID FORM

PROJECT IDENTIFICATION:

Old Charlotte Rd. WL Replacement Project No. 2023-042

THIS BID IS SUBMITTED TO:

Enrique Blat, PE, Deputy City Engineer

City of Concord

635 Alfred Brown Jr Court SW

P.O. Box 308

Concord, North Carolina 28026-0308

- 1. The undersigned Bidder proposes and agrees, if this Bid is accepted, to enter into an agreement with Owner in the form included in the Contract Documents to perform and furnish all Work as specified or indicated in the Contract Documents within the specified time and for the amount indicated in this Bid and in accordance with the other terms and conditions of the Contract Documents.
- 2. Bidder accepts all of the terms and conditions of the Invitation to Bid and the Instructions to Bid, including without limitation those dealing with the disposition of the Bid security (if security is required by the City Manager). This Bid will remain subject to acceptance for 60 days after the day designated for reception of Bids. Bidder will sign and submit the Agreement with the Bonds and other documents required by the Quoting Documents within 10 days after the date of Owner's Notice of Award.
- 3. In submitting this Bid, Bidder represents that:

a.	Bidder has examined copies of all the Quoting Documents and of the following Addenda
	(receipt of all which is hereby acknowledged):

No	Dated
No	Dated
No	Dated
No	Dated
No.	Dated

- b. Bidder has visited the site and become familiar with and satisfied itself as to the general, local, and site conditions that may affect cost, progress, performance, and furnishing of the Work.
- c. Bidder is familiar with and has satisfied itself as to all Federal, State, and Local Laws and Regulations that may affect cost, progress, performance, and furnishing of Work.

- d. Bidder has carefully studied all reports of explorations and tests of subsurface conditions at or contiguous to the site and all drawings of physical conditions in or relating to existing surface or subsurface structures at or contiguous to the site (except underground facilities) which have provided by the owner and under the conditions normally used and identified in the Supplementary Conditions and Special Conditions as provided in Paragraph 4.2.1 of the General Conditions. Bidder accepts the determination set forth in the Supplementary Conditions and Special Conditions of the extent of the "technical data" contained in such reports and drawings upon which Bidder is entitled to rely as provided in Paragraph 4.2 of the General Conditions. Bidder acknowledges that such reports and drawings are not Contract Documents and may not be complete for Bidder's purposes. Bidder acknowledges that Owner and Engineer do not assume responsibility for the accuracy or completeness of information and data shown or indicated in the Quoting Documents with respect to underground facilities at or contiguous to the site. Bidder has obtained and carefully studied (or assumes responsibility for having done so) all such additional or supplementary examinations, investigations, explorations, tests, studies, and data concerning conditions (surface, subsurface, and underground facilities) at or contiguous to the site or otherwise which may affect cost, progress, performance, or furnishing of the Work or which relate to any aspect of the means, methods, techniques, sequences, and procedures of construction to be employed by Bidder and safety precautions and programs incident thereto. Bidder does not consider that any additional examinations, investigations, explorations, tests, studies, or data are necessary for the determination of this Bid for performance and furnishing of the Work in accordance with the time, price, and other terms and conditions of the Contract Documents.
- e. Bidder is aware of the general nature of Work to be performed by Owner and others at the site that relates to Work for which this Bid is submitted as indicated in the Contract Documents.
- f. Bidder has correlated the information known to Bidder, information and observations obtained from visits to the site, reports and drawings identified in the Contract Documents, and all additional examinations, investigations, explorations, tests, studies, and data with the Contract Documents.
- g. Bidder has given Engineer written and verbal notice of all conflicts, errors, ambiguities, or discrepancies that Bidder has discovered in the Contract Documents and the written resolution thereof by Engineer is acceptable to Bidder, and the Contract Documents are generally sufficient to indicate and convey understanding of all terms and conditions for performing and furnishing the Work for which this Bid is submitted.
- h. This Bid is genuine and not made in the interest of or on behalf of any undisclosed person, firm, or corporation and is not submitted in conformity with any agreement or rules of any group, association, organization, or corporation; Bidder has not directly or indirectly induced or solicited any other Bidder to submit a false or sham Bid Bidder has not solicited or induced any person, firm, or corporation to refrain from quoting; and Bidder has not sought by collusion to obtain for itself any advantage over any other Bidder or over Owner.
- 4. Bidder will complete the Work for the following unit prices. Quantities indicated are estimated and not guaranteed; they are solely for comparing Bids and establishing the initial Contract Price. Final payment will be based on actual quantities.

EXHIBIT A – BID FORM

Old Charlotte Rd. WL Replacement - Project No. 2023-042						
No.	Item	Description	Qty.	Units	Unit Price (\$)	Item Total (\$)
1	WSACC 01025	Mobilization	1	LS		
2	NCDOT 801	Construction Surveying	1	LS		
3	SP-01	Traffic Control	1	LS		
4	SP-02	Comprehensive Grading	1	LS		
5	SP-03	Rock Removal	300	CY		
6	WSACC, SP-04	14" Fused HDPE SDR11 IPS Water Main	1500	LF		
7	WSACC	14" x 12" HDPE SDR11 IPS Reducer	3	EA		
8	WSACC, SP-05	14" IPS MJ Adapter HDPE SDR11	6	EA		
9	WSACC, SP-05	12" IPS MJ Adapter HDPE SDR11	3	EA		
10	WSACC, SP-05	6" IPS MJ Adapter HDPE SDR11	1	EA		
11	WSACC, SP-06	HDPE Transition Wall Blocking	3	EA		
12	WSACC	14"x14"x6" Fab Tee HDPE SDR11 IPS	1	EA		
13	WSACC	12" TEAM Insertion Valve (incl. deadman blocking)	4	EA		
14	WSACC	14" Gate Valve with Box	1	EA		
15	WSACC	6" Gate Valve with Box	1	EA		
16	WSACC	Hydrant Assembly (incl. Hydrant Tee and Valve)	2	EA		
17	WSACC	Water Service Connection and Meter Assembly, excluding Meter (City to install Meter) - 3/4" Domestic - Long Side - Trenchless Installation	10	EA		
18	WSACC	Water Service Connection and Meter Assembly, excluding Meter (City to install Meter) - 3/4" Domestic - Short Side	12	EA		
19	SP-07	Plumbing Permit and Requirements for Reconnecting Permanent Water Services	22	EA		
20	SP-07	Plumbing Permit and Requirements for Reconnecting Temporary Water Services	20	EA		

21	SP-08	6" Connection to Ex. 6" Water Main - Transition Fittings	1	EA	
22	SP-09	2" Above Ground HDPE SDR11 Temporary Waterline	1600	LF	
23	SP-08	8" x 2" Tapping Sleeve and Valve Assembly	1	EA	
24	SP-08	12" x 2" Tapping Sleeve and Valve Assembly	2	EA	
25	SP-08	14" x 2" Tapping Sleeve and Valve Assembly	1	EA	
26	SP-10	Flowable Fill (Excavatable)	100	CY	
27	NCDOT 520	NCDOT Aggregate Base Course	250	TN	
28	NCDOT 607	Incidental Milling	675	SY	
29	NCDOT 610	Asphalt Surface Course (S9.5C)	80	TN	
30	NCDOT 1205	Thermoplastic Pavement Marking Lines, 4", 90 mils	2000	LF	
31	SP-11	Temporary Shoring	1500	SF	
32	NCDOT 1170	Portable Concrete Barrier	375	LF	
33	SP-12	Asphalt/Concrete Driveway Cut Repair	300	SY	
34	SP-13	Gravel Driveway Cut Repair	300	SY	
35	SP-14	Reset Existing Mailbox and Post	6	EA	
36	SP-14	Reset Mailbox with New Post	4	EA	
37	NCDOT 305	15" RCP Storm Pipe (Class III)	325	LF	
38	NCDOT 1530	Remove Water Meter	22	EA	
39	NCDOT 1530	Remove Fire Hydrant	2	EA	
40	NCDOT 1605	Temporary Silt Fence	2000	LF	
41	SP-15	Safety Fence	2000	LF	
42	NCDOT 1631	Matting for Erosion Control (Biodegradable Netting)	2700	SY	
43	NCDOT 1660	Seeding and Mulching	2	AC	

ESTIMATED BASE COST	\$_	
10% CONTINGENCY	\$_	
TOTAL ESTIMATED COST	\$_	

5.		ork will be completed and ready for fin General Conditions within 180 days from	
6.	. Liquidated damages are	\$250.00 per each day past the contrac	t completion date.
7.	. Communications concer	rning this Bid shall be sent to Bid at th	e following address:
	NAME:		
	ADDRESS:		
	P.O. BOX:		
	CITY:		
	STATE:		
	ZIP:		
Co	meanings assigned to the IGNATURE OF BIDDER: Contractor's License Number	BID, which are defined in the General Cem in the General Conditions. :	
LIC	reclise Expiration Date		
<u>If a</u>	f an Individual		
	Ву	(signature of individual)	
	doing business as		
	Business address		
	Phone No.		
	Date		, 20
	ATTEST	TITLE	

If a Partnership	
By	
(firm name)	
(signature of general partner) Business address	
Phone No	
Date	, 20
ATTESTTITLE	
If a Corporation	
By(corporation name)	
By(signature of authorized person) (title)	
Business address	
Phone No	
Date	, 20
ATTESTTITLE	
(Seal)	
If a Joint Venture (Other party must sign below.)	
By (name)	
Contractor's License Number	
License Expiration Date	

By	
(signature of individual)	
doing business as	
Business address	
Dusiness address	
Phone No	
Data	20
Date	, 20
ATTESTTITLE	
If a Partnership	
By	
(firm name)	
(signature of general partner)	
Business address	
Phone No	
Date	20
	, 20
ATTEST TITLE	
If a Corporation	
By	
(corporation name)	
D	
By(signature of authorized person)(title)	
Business address	
Phone No	
Date	, 20
ATTEST TITLE	
(Seal)	

EXHIBIT B – STANDARD FORM OF PERFORMANCE BOND

Date of Execution of this Bond	
Name and Address of Principal (Contractor)	
Name and Address of Surety	
Name and Address of Contracting Body	
Amount of Bond	
Contract	That certain contract by and between the Principal and the Contracting Body above named dated

KNOW ALL MEN BY THESE PRESENTS, that we, the PRINCIPAL and SURETY above named, are held and firmly bound unto the above-named Contracting Body, hereinafter called the Contracting Body, in the penal sum of the amount stated above for the payment of which sum well and truly to be made, we bind ourselves, our heirs, executors, administrators, and successors, jointly and severally, firmly by these presents.

THE CONDITION OF THIS OBLIGAITON IS SUCH, that whereas the Principal entered into a certain contract with the Contracting Body, identified as shown above and hereto attached;

NOW THEREFORE, if the Principal shall well and truly perform and fulfill all the undertakings, covenants, terms, conditions, and agreements of said contract during the original term of said contract and any extensions thereof that may be granted by the Contracting Body, with or without notice to the Surety, and during the life of any guaranty required under the contract, and shall also well and truly perform and fulfill all the undertakings, covenants, terms, conditions, and agreements of any and all duly authorized modifications of the contract that may hereafter be made, notice of which modifications to the Surety being hereby waived, then, this obligation to be void; otherwise, to remain in full force and virtue.

STANDARD FORM OF PERFORMANCE BOND: (Continued)

THIS PERFORMANCE BOND is made and given pursuant to the requirements and provisions of Section 129 of Chapter 143 of the General Statutes of North Carolina and pursuant to Article 3 of Chapter 44-A of the General Statutes of North Carolina, and each and every provision set forth and contained in Section 129 of Chapter 143 and in Article 3 of Chapter 44-A of the General Statutes of North Carolina is incorporated herein, made a part hereof, and deemed to be conclusively written into this Bond.

IN WITNESS WHEREOF, the above-bounden parties have executed this instrument under their several seals as of the date indicated above, the name and corporate seal of each corporate party being hereto affixed and these presents duly signed by its undersigned and representative, pursuant to authority of its governing body.

WIINESS:	Principal (Name of individual and trade name, partnership, corporation, or joint venture)
(Proprietorship or Partnership) Printed Name	BY(SEAL) Printed Name
	(Owner, Partner, Office held in corporation, joint venture)
ATTEST: (Corporation)	(Corporate Seal of Principal)
BYPrinted Name TITLE(Corporation Secretary or Assistant Secretary Only) WITNESS:	
	(Address of Attorney in Fact)

EXHIBIT C – PROJECT SPECIAL PROVISIONS

Old Charlotte Rd. WL Replacement Project No. 2023-042

- 1) Contractor shall utilize the 2018 edition of NCDOT Standard Specifications & Standard Drawings for Roads and Structures, the City of Concord Technical Standards, Water & Sewer Authority of Cabarrus County Technical Standard specifications, and AWWA C906-21 and M55, the most restrictive requirement shall apply unless otherwise noted. NCDOT Article Numbers in the Bid Form and these Project Special Provisions reference the NCDOT Standard Specifications for Roadways and Structures. WSACC Technical Specifications in the Bid Form are for the measurement and payment spec, refer to full WSACC specifications for technical requirements.
- 2) The project is subject to an NCDOT Encroachment Agreement, see Appendix A. The Contractor shall comply with the terms of this Encroachment Agreement.
- 3) Hours of work within NCDOT's ROW are 9:00 am 4:00 pm Monday through Friday, or as required by the Encroachment Agreements. Hours of work outside NCDOT's ROW are 7:00 am 6:00 pm Monday through Friday.
- 4) The Contractor shall include the cost of any coordination and cooperation of utilities in his bid. No additional compensation shall be allowed for delays or inconvenience sustained by the Contractor due to utility relocation or adjustments. No additional payment will be made for re-mobilization required by the utility's failure to relocate a utility at the request of the Contractor.

SP-01 – TRAFFIC CONTROL

1.0 DESCRIPTION

<u>Beginning Work and Street Closings:</u> The Contractor is responsible for notifying the Concord Department of Transportation for any work where the number of travel lanes is reduced from normal conditions.

The Contractor shall install advance warning signs for the Project. These signs shall be in place for one week before construction activity begins. The Contractor shall begin construction activity on a street on the scheduled date for the closing of the travel lane.

<u>Traffic Control Plan:</u> The contractor shall prepare a proposal on the traffic control operations and present them to the City of Concord's Engineering department Construction Manager at least 48 hours before beginning work.

Traffic control will be performed by the Contractor based upon the Traffic Control Special Provisions. The Traffic Control Special Provisions may refer to plan sheets for major work items or details, or both.

All traffic control devices and procedures shall conform to the requirements of the current edition of the Federal Highway Administration (FHWA) *Manual on Uniform Traffic Control Devices* (MUTCD), the current edition of the North Carolina Department of Transportation (NCDOT) Supplement to the *Manual on Uniform Traffic Control Devices for Streets and Highways*, the NCDOT Roadway Standard Drawings and the current edition of the NCDOT Standard Specifications for Roads and Structures.

The Contractor shall maintain the traffic control as described herein unless the Contractor submits an alternate traffic control plan to the Engineer and it is approved by the Engineer. The Engineer may direct the Contractor to modify the traffic control if, in the Engineer's opinion, traffic is not moving safely or efficiently.

Traffic Control Phasing for this project shall be in accordance with the Traffic Control Plans. The Contractor shall adhere rigidly to these plans. The standards are the minimum required. Additional signs, cones, drums, PCB, barricades and warning devices may be used, but at no time will less than what is specified on the plans or in the standards be acceptable.

<u>Maintenance of Traffic:</u> The Contractor shall maintain all travel lanes in accordance with the Traffic Control Plan sheets.

In areas of drop-offs and low shoulders, the Contractor shall backfill up to the edge and elevation of the existing pavement.

The Contractor will be required to maintain ingress and egress to all businesses and dwellings, and easy access to fire hydrants.

The Contractor shall provide adequate drainage under driveways and within the Project area for the duration of the Project.

The Contractor shall mark all hazards within the Project limits with well-maintained signs, barricades, warning and/or channelizing devices.

<u>Traffic Control Devices:</u> The Contractor shall furnish, install, operate, relocate, maintain and remove all temporary traffic control devices necessary for controlling traffic in accordance with the Traffic Control Plans and standards. The Contractor shall notify Engineer regarding conflicting permanent signs. Only

Concord Department of Transportation personnel shall install, remove or relocate any permanent signs within the right-of-way. All construction signs and barricades shall remain in place until the appropriate permanent signs and pavement markings are installed.

Equipment and Material Storage: During periods of construction inactivity, all construction materials and equipment shall be stored by the Contractor. The right-of-way or temporary project easement may be used for this purpose, but equipment and materials must be placed safely 10 or more feet away from any open travel lane. It is recommended that all construction equipment and materials be stored on private property, which is posted against trespassing. It is the responsibility of the organization performing the work to obtain the permission to use a property for this purpose.

<u>Excavation and Trenches:</u> Excavations and trenches that cannot be properly backfilled and patched prior to the end of the workday shall be secured.

2.0 MEASUREMENT

There will be no separate measurement made for Traffic Control.

3.0 PAYMENT

Traffic Control will be paid at the lump sum price for "Traffic Control". This payment will be full compensation for all elements of work required to complete the Project as specified.

Partial payments will be made as follows:

- 25% of the lump sum price on the first partial payment estimate made after any work has been performed on the item of "Traffic Control".
- 25% of the lump sum price on the first partial payment after work is 25% complete.
- 25% of the lump sum price on the first partial payment after work is 50% complete.
- 25% of the lump sum price on the first partial payment after work is 100% complete.

Payment will be made under:

RAFFIC CONTROL	I	S

SP-02, COMPREHENSIVE GRADING

1.0 DESCRIPTION

This item shall include all elements of work covered by the referenced <u>NCDOT Specifications</u> and the numbered Additional City Specifications provided herein.

NCDOT Specifications

200, "Clearing and Grubbing"

250, "Removal of Existing Pavement"

260, "Proof Rolling"

340, "Pipe Removal"

500, "Fine Grading Subgrade, Shoulders and Ditches"

545, "Incidental Stone Base"

1530, "Abandon or Remove Utilities"

1607, "Gravel Construction Entrance"

Additional City Specifications

- 1. <u>Clearing and Grubbing</u>: Clearing on this Project shall be performed to the slope stake line or the right-of-way or easement lines unless directed otherwise. The Contractor shall remove all trees in the easement areas.
- 2. <u>Traffic Bearing Road Plates</u>: The Contractor shall be responsible for all traffic bearing road plates needed in accordance with NCDOT Utility Cut Replacement Detail.
- 3. <u>Fence Removal and Disposal and or Fence Relocation</u>: as shown on the plans and any additional removal or relocation identified by the Contractor's means and methods shall be included in this item.
- 4. <u>Hedgerow and or Planting Bed Removal and Disposal</u>: as shown on the plans and any additional hedgerow or planting bed removal identified by the Contractor's means and methods shall be included in this item. Hedgerows to be removed shall be approved by the Engineer prior to removal.
- 5. <u>Mail Boxes and Site Amenities:</u> remove, protect, and reset mail boxes and site amenities. The Contractor shall keep mailboxes in service at all times and allow / provide for other services, including but not limited to trash pickup.
- 6. Existing Road Signs: remove, protect, and reset road signs. Repair or replace signs damaged in relocating. Erect signs and supports according to requirements of NCDOT Specifications 903 and 904.
- 7. Removal and Disposal of Existing Infrastructure: concrete curb, sidewalk, miscellaneous concrete, asphalt, driveways, pads, slabs, walls, culverts, structures, catch basins, manholes, etc. within the construction limits as shown on the plans and any additional infrastructure removal identified by the Contractor's means and methods, shall be included in this item.
- 8. <u>Shoring</u>: The Contractor shall be responsible for all shoring to include means, methods, materials and engineering needed to construct the project. Temporary shoring required in NCDOT's ROW will be covered and paid for in SP-11 and is excluded from this item.
- 9. <u>Saw Cutting</u>: all saw cutting required to build the Project. Where asphalt or concrete (curb, sidewalk, roadway, driveways, parking lots, etc.) is to be removed, the Contractor shall provide a neat edge along the pavement being retained by sawing the pavement a minimum of 2" deep and 1' wide before breaking

and removing adjacent pavement. When the Contractor proposes to saw pavement more than one foot from the proposed pavement (curb, sidewalk, structure, etc.), the Contractor shall obtain approval from the Engineer prior to saw cutting and removing pavement. The cost of sawing asphalt or concrete shall be included in this item.

- 10. <u>Property Access</u>: All labor and materials required to maintain access to properties during construction as directed by the Engineer.
- 11. NCDOT Encroachment Agreement: All means, methods, materials and costs required to comply with the requirements in NCDOT Encroachment Agreement shall be included in this item. Temporary shoring required in NCDOT's ROW will be covered and paid for in SP-11 and is excluded from this item.
- 12. <u>Ditch Grading:</u> A standard V ditch will be installed throughout the project, where applicable, as part of this line item. The matting for erosion control will be billed as a separate item. All other costs associated with the construction of a standard V ditch per the details in the plan sheets will be incidental to this item.

2.0 MEASUREMENT

There will be no separate measurement made for Comprehensive Grading.

3.0 PAYMENT

For the above-referenced NCDOT sections and numbered Additional City Specifications, there will be no direct measurement, payment or compensation, all cost incurred to complete the work as specified shall be included in the Lump Sum price bid for "Comprehensive Grading".

There will be no separate measurement or payment for the items listed or referenced in this specification.

Payment will be made under:

COMPREHENSIVE GRADING.....LS

SP-03, ROCK REMOVAL

1.0 DESCRIPTION

Work covered by this special provision consists of the removal and disposal of rock encountered within the construction limits.

2.0 CONSTRUCTION METHODS

Rock shall be defined as any subsurface material (except foundations and pavements) which cannot be excavated by a backhoe, or track hoe which is capable of producing 25,000 pounds of curling force.

When rock is encountered, the Engineer shall be notified to:

- verify that the material cannot be removed as defined above or incorporated into the project feature
- determine the measurement limits

Removal methods include, but are not limited to, drilling, pneumatic hammering, blasting, etc. or as directed by the Engineer.

Blasting shall be performed as specified in Article 220-3 of the Standard Specifications.

Disposal shall be in accordance with Section 802 in the Standard Specifications.

Areas below the proposed project subgrade or pipe culvert trench subgrade shall be backfilled using materials in accordance with SP-06 *Earthwork, Excavation, Unsuitable Materials and Backfill Materials*.

3.0 MEASUREMENT

The quantity of rock removal to be paid for will be the actual number of cubic yards of rock, measured in its original position and computed by the average end area method, which has been removed and disposed of

Measurements for the determination of actual quantities of rock removed shall be computed as described below or as directed by the Engineer:

Storm Drainage

- Pipe
 - o Horizontally as illustrated in NCDOT 300.01;
 - o Lower Limit as illustrated in NCDOT 300.01
- Box Culverts/Bends/Bottomless Culverts
 - o Horizontally outer width of culvert or footer plus six (6) feet (3 feet each side);
 - Lower Limit one (1) foot below the bottom of the barrel or footing;

Channels

- Two (2) feet below the finished grade or;
- Stream/channel structures as directed by the Engineer.

Ponds

- Below normal pool to finished grade;
- Above normal pool two (2) feet below finished grade;

Structures

(Includes but not limited to: headwalls, drainage structures (catch basins, drop inlets, risers, etc.), rip rap aprons, flared end sections, retaining walls, etc.)

- To the subgrade elevation as shown on the plans or details;
- Horizontally two (2) feet from each exterior surface (outer wall of the structure or footer; boulder or rip rap extents, as approved for stream structures and rip rap aprons)

Roadways, Yards, Etc.

• Two (2) feet below finished grade;

Water & Sewer Lines

- Horizontally outside diameter of pipe plus three (3) feet (1.5 feet each side);
- Lower Limit one (1) foot below the bottom of the outside diameter of pipe.

There will be no measurement of quantities of rock removed beyond these limits. Where the Engineer makes a recommendation for incorporating the encountered rock material into the project feature, there shall be no separate payment for incorporating the in situ rock into the project feature.

4.0 PAYMENT

The quantity of rock removal, measured as provided above, will be paid for at the contract unit price per cubic yard for "Rock Removal." Such payment will be full compensation for all work covered by this special provision including but not limited to drilling, pneumatic hammering, blasting (including complying with Article 220-3 of the Standard Specifications), excavating, and disposing of rock encountered within the pay limits of the project.

No separate payment will be made for materials used in backfilling the areas below the proposed project subgrade or pipe culvert trench subgrade as payment at the contract unit price per cubic yard for Rock Removal will be full compensation for furnishing such material.

Payment will be made under:

ROCK REMOVALCY

SP-04, HDPE PIPE BY OPEN CUT INSTALLATION

1.0 DESCRIPTION

Installing HDPE pipe by open cut installation. HDPE PE4710 pipe shall meet the requirements of AWWA C906. Pressure class shall be DR 11 - 200psi or greater. Outside diameter of the pipe shall be based on the iron pipe sizing system. Color identification is required.

Butt fusion shall be used to join HDPE pipe sections. If butt fusion is not possible then electrofusion couplings meeting the requirements of AWWA C906 are allowed. All pipe ends shall be sealed with a butt fusion end cap or similar fitting prior to pulling into a bore hole.

One tracer wire shall be attached to all pipe prior to insertion into the trench. Tracer wire shall be continuous AWG no. 12 gauge solid copper tracer wire with 30 mil thick blue HDPE insulation. Perform conductivity test on the tracer wire at final inspection.

All underground utilities shall be located and potholed prior to the start of construction.

Testing, cleaning and disinfection of the pipe shall made in accordance with the requirements in the Water & Sewer Authority of Cabarrus County Technical Standard specifications and AWWA M55.

2.0 MEASUREMENT AND PAYMENT

HDPE Pipe by Open Cut Installation will be paid at the unit price bid. Measurement for payment shall be made horizontally along the longitudinal centerline of the pipe from end to end of the ditch. The unit price bid shall include furnishing all labor, materials, tools, and equipment; fusion jointing of pipe lengths, electrofusing couplings and all other jointing materials; pipe embedment, including furnishing embedment material; the installation of HDPE fused pipe, including all skids, blocking, jointing materials, jacking pipe, end closures, jacking pits, stabilized sand backfill and grouting of the outside annular space, haul off and disposal of unsuitable surplus; associated appurtenances; and furnishing and maintaining any safety barriers and/or traffic control devices as may be required by State and/or local permit requirements and/or ordinances required for the installation of the HDPE Pipe by Open Cut Installation complete, tested, and placed into satisfactory service, in accordance with the Contract Documents and plans; and all other costs not included under other bid items.

Payment will be made under:

14"	HDPE IPS DR11 BY	OPEN CUT INSTALLATION	Lŀ	ď
-----	------------------	-----------------------	----	---

SP-05, MJ ADAPTER ASSEMBLY FOR HDPE TRANSITIONS

1.0 DESCRIPTION

Install MJ Adapter Assembly for HDPE Transitions in accordance with the Contract plans and specifications.

All MJ Adapters to meet the specifications of AWWA C906-21.

Either molded butt fusion MJ adapters or MJ-Bell adapters shall be used to connect HDPE pipe to mechanical joint ductile iron fittings and appurtenances. Adapters shall be fully self-restrained and shall have 200 psi minimum pressure rating. MJ and MJ-Bell adapters shall adapt to the ductile iron pipe size (IPS x DIPS). Material designation shall be PE4710.

Provide accessory kits and stainless-steel stiffeners at each MJ and MJ-Bell adapter. Stiffeners can be wedge type or solid body, shall have 200 psi minimum pressure rating and shall be manufactured within the pipe or adapter by the factory.

2.0 MEASUREMENT AND PAYMENT

MJ Adapter Assembly for HDPE Transitions will be paid for at the unit price bid. The unit price bid shall include furnishing all labor, materials (including MJ adapters or MJ-Bell adapters, accessory kits, stiffeners and other joint materials), tools, equipment, and all else required for the installation of the MJ adapter assembly, complete, tested and placed into operation in accordance with the Contract Documents; and all other costs not included under other bid items.

Payment will be made under:

MJ ADAPTER ASSEMBLY FOR HDPE TRANSITIONS...... EA

SP-06, HDPE TRANSITION WALL BLOCKING

3.0 DESCRIPTION

Install *HDPE Transition Wall Blocking* in accordance with the Plans, Contract, AWWA M55 and the Water & Sewer Authority of Cabarrus County Technical Standard specifications.

4.0 MEASUREMENT AND PAYMENT

HDPE Transition Wall Blocking will be paid for at the unit price bid. The unit price bid shall include furnishing all labor, tools, equipment, excavation, placement and furnishing of materials, including concrete, steel reinforcement and electrofused flex restraints, compaction, and all else required to construct the transition wall blockings, complete, and in accordance with the Contract Documents and Plans; and all other costs required to complete the work not included under other bid items.

Payment will be made under:	
HDPE TRANSITION WALL BLOCKING	. EA

SP-07, PLUMBING PERMIT

1.0 DESCRIPTION

The Contractor shall be responsible for complying with the current plumbing requirements associated with re-establishing the water service connection and obtaining all necessary plumbing permits, in accordance with the most current version of the North Carolina Plumbing Code and Cabarrus County Building Code. The plumbing requirements shall include, but not be limited to, the materials, equipment, labor, and workmanship associated with the installation any required appurtenances on the private homeowners plumbing to reestablish service, in accordance with the most current version of the North Carolina Plumbing Code.

2.0 MEASUREMENT AND PAYMENT

Plumbing Permit and Requirements for Reconnecting Services will be measured and paid in units of each permit acquired.

Payment will be made under:

Pay Item	Pay Unit
Plumbing Permit and Requirements for Reconnecting Temporary Water Services	Each
Plumbing Permit and Requirements for Reconnecting Permanent Water Services	Each

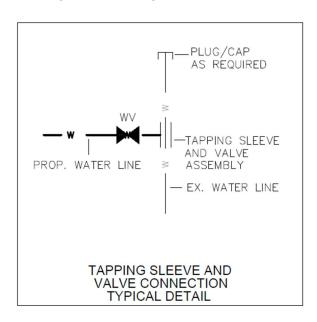
SP-08, CONNECTION TO EXISTING WATER MAIN

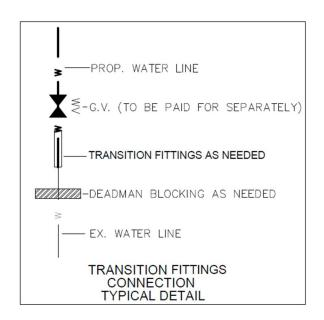
1.0 DESCRIPTION

Connection to Existing Water Main will be paid at the lump sum price per each connection. The price per each connection shall include where applicable, dewatering the existing water main between the connection and the nearest existing sectionalizing valves, removing the existing water main pipe plug, cutting and removing the section of existing water main piping, deadman and thrust blocking, and associated work in replacing the section of main which was removed or furnished, and installing the tapping sleeve and valve or restrained mechanical joint transition sleeve where applicable, jointing materials including gasket and bolts, jumpers, and appurtenances, and all other work required for the installation of the connection complete, tested, and placed into satisfactory service, in accordance with the Contract Documents and plans; and all other costs not included under other bid items. In particular:

Each Connection to Existing Water Main –Transition Fittings item shall also include the cost of all pipe, fittings, adapters, transition sleeves and deadman blocking, in accordance to the detail below.

Each Connection to Existing Water Main – Tapping Sleeve and Valve item shall also include the cost of all pipe, fittings, adapters, tapping sleeve and valve assembly including valve box, and cap/plug with thrust blocking for the existing waterline, in accordance to the detail below.





2.0 MEASUREMENT AND PAYMENT

Payment will be made under:

Pay Item	Pay Unit
XX" Connection to Existing XX" Water Main - Transition Fittings	Each
XX" Connection to Existing XX" Water Main – Tapping Sleeve and Valve	Each

SP-09, TEMPORARY 2" SDR 11 HDPE WATERLINE

1.0 DESCRIPTION

The work covered by this special provision includes furnishing all materials, labor, equipment, and incidentals necessary to install and remove a 2" HDPE above ground waterline in accordance with these provisions, the plans, and as directed.

Temporary water mains will be required as specified on the plans, specifications or as required by the Owner in order to maintain adequate water supply and fire protection at all times.

The temporary water main shall be maintained and repaired at all times by the Contractor until the new permanent main is placed in service.

Temporary water mains may be reused in other phases as construction continues and as directed by the Owner.

2.0 MATERIALS

All materials shall be in accordance with WSACC and AWWA specifications, as shown on the plans, or directed by the Engineer.

3.0 SUBMITTALS

Provide the following documents prior to the installation of the temporary 2" HDPE waterline:

- Material Data
 - o Type and size of appurtenances and pipe to be used.
- Layout Plan
 - o Submit temporary 2" HDPE waterline layout plan based on the proposed construction sequences on the Phasing sheet of the plans for review and approval by the Engineer.

4.0 CONSTRUCTION METHODS

Tap Ex. 12" PVC and 12" DIP lines behind the proposed insertion valves with 2" tapping saddle and valve assemblies.

Lay 2" HDPE SDR11 waterline above ground to provide temporary water access.

Cut driveways within the R/W where necessary for temporary water. Ensure that the 2" temporary HDPE waterline has 1' minimum stone cover at all driveway crossings.

Connect existing long and short side services to the temporary 2" WL with 3/4" PEX piping and 2" x 3/4" saddles.

Place a ball valve in all service connections so that all temporary mains can be isolated.

After installation, the temporary water main shall be flushed, chlorinated, and sampled. Services shall not be transferred until the temporary main has been checked and approved by the Owner. There will be no additional compensation for delaying in obtaining approval to transfer services.

Care shall be given during the installation process of temporary potable water supply services to avoid contamination.

After the line has been tested and approved, close insertion valves in the order specified on the phasing sheet of the plans and activate the temporary line.

In the event of freezing temperatures, the Contractor shall take steps to prevent temporary mains and services from freezing. Mains that do freeze shall be thawed by the Contractor utilizing an outside heat source. If flushing is done, the run-off shall be directed such that street icing does not occur.

5.0 MEASUREMENT AND PAYMENT

Temporary 2" SDR 11 HDPE Waterline will be paid per linear foot. The price linear foot shall include where applicable, the installation of the 2" HDPE SDR11 temporary waterline, the ¾" service extensions, connections to temporary 2" waterline, ball valves to isolate each temporary service, driveway cuts, and associated work in removing the section of temporary water line that was installed.

The tapping sleeve and valve assemblies to tie in to the existing 12" Waterlines will be paid per SP-08. The plumbing permits for the temporary services will be paid per SP-07.

The price per linear foot will also include all jointing materials including gaskets and bolts, jumpers, and appurtenances, and all other work required for the installation of the connection complete, tested, and placed into satisfactory service, in accordance with the Contract Documents and plans; and all other costs not included under other bid items. In particular:

Payment is full compensation for furnishing and placing the waterline and all related appurtenances as specified or directed and includes handling, hauling, placing, maintenance, and protection of temporary waterline and all other materials, labor, equipment, tools, supplies, transportation, and incidentals necessary to necessary to complete the work in accordance with the Plans, the Specifications, and as directed by the Engineer.

Payment will be made under:

TEMPORARY 2" SDR 11 HDPE WATERLINE.....LF

SP-10, FLOWABLE FILL (TRENCH BACKFILL)

1.0 DESCRIPTION

The work covered by this special provision includes furnishing all materials, labor, equipment, and incidentals necessary to place flowable fill material in accordance with these provisions, the plans, and as directed.

2.0 MATERIALS

All materials shall be in accordance with Division 10 of the NCDOT Standard Specifications for Roads and Structures, ACI 229 – Controlled Low Strength Materials, as shown on the plans, or directed by the Engineer.

3.0 SUBMITTALS

Provide submittal per Article 1000-6 of the NCDOT Standard Specifications for Road and Structures.

4.0 CONSTRUCTION METHODS

Discharge flowable fill material directly from the truck into the space to be filled, or by other approved methods.

The mix may be placed full depth or in lifts as site conditions dictate. Compaction of individual layers of flowable fill is not necessary.

Construct formed walls or other bulkheads to withstand the hydrostatic pressure exerted by the flowable fill. Block trench ends outside the roadway with sandbags or mounded soil rather than wood or metal forms. When backfilling utilities such as pipe culverts, distribute the flowable fill evenly to prevent any movement of the line.

Place flowable fill under pressure flow conditions into a properly vented open system until flowable fill emerges from the vent pipes. Pump flowable fill with sufficient pressure to overcome friction and to fill the abandoned pipe completely.

Protect flowable fill from freezing for a period of 36 hours after placement. Do not place flowable fill when ambient air temperature is below 40°F. Make certain that the temperature of the flowable fill is at least 50°F at the time of delivery.

The routine use of vibrators is prohibited. If the mix does not self-consolidate, cease placement of the flowable fill material until an acceptable product is provided. Under some conditions, the Engineer may allow placement of flowable fill under conditions of rain or standing water. Do not place flowable fill under these conditions without prior approval of the Engineer. If the flowable fill placement is not proceeding satisfactorily, the Engineer may rescind such approval at any time.

Once the flowable fill is in the trench, make provision for bleed water that is displaced during the consolidation process to run off and away from the surface of the hardening flowable fill. Do not use plastic sheets as vapor barriers.

An initial subsidence of 1/8 inch per vertical foot of depth of flowable fill is allowed as excess water is

displaced.

The Engineer will determine when full traffic may be allowed on the flowable fill. If it is necessary to return traffic in less than 8 hours, or if there is concern that traffic will cause damage to the fill or any structure below, use steel plates to bridge over the hardening flowable fill. If the filled cavity is too wide to bridge, place steel plates on the surface of the hardening flowable fill as soon as it is able to support foot traffic

5.0 MEASUREMENT AND PAYMENT

Flowable Fill will be measured and paid in cubic yards, which has been incorporated into the completed and accepted work in accordance with the special provisions.

Payment is full compensation for furnishing and placing the flowable fill material as specified or directed and includes proportioning, mixing, handling, hauling, placing, maintenance, and protection of the flowable fill; providing admixtures, shoring, and steel plates; and all other materials, labor, equipment, tools, supplies, transportation, and incidentals necessary to necessary to complete the work in accordance with the Plans, the Specifications, and as directed by the Engineer.

Payment will be made under:

FLOWABLE FILL (EXCAVATABLE)	CY
FLOWABLE FILL (NON-EXCAVATABLE)	CY

SP-11, TEMPORARY SHORING

(2-20-07) (Rev. 10-19-21)

Description

Temporary shoring includes cantilever, braced and anchored shoring and temporary mechanically stabilized earth (MSE) walls. Temporary shoring does not include trench boxes. At the Contractor's option, use any type of temporary shoring unless noted otherwise in the plans or as directed. Design and construct temporary shoring based on actual elevations and shoring dimensions in accordance with the contract and accepted submittals. Construct temporary shoring at locations shown in the plans and as directed. Temporary shoring is required to maintain traffic when a 2:1 (H:V) slope from the top of an embankment or bottom of an excavation will intersect the existing ground line less than 5 feet from the edge of pavement of an open travelway. This provision does not apply to pipe, inlet or utility installation unless noted otherwise in the plans.

Positive protection includes concrete barrier and temporary guardrail. Provide positive protection for temporary shoring at locations shown in the plans and as directed. Positive protection is required if temporary shoring is located in the clear zone in accordance with the AASHTO Roadside Design Guide.

(A) Cantilever and Braced Shoring

Cantilever shoring consists of steel sheet piles or H-piles with timber lagging. Braced shoring consists of sheet piles or H-piles with timber lagging and bracing such as beams, plates, walers, struts, rakers, etc. Define "piles" as sheet piles or H-piles.

(B) Anchored Shoring

Anchored shoring consists of sheet piles with walers or H-piles with timber lagging anchored with ground or helical anchors. Driven anchors may be accepted at the discretion of the Engineer. A ground anchor consists of a grouted steel bar or multi-strand tendon with an anchorage. A helical anchor consists of a lead section with a central steel shaft and at least one helix steel plate followed by extensions with only central shafts (no helixes) and an anchorage. Anchorages consist of steel bearing plates with washers and hex nuts for bars or steel wedge plates and wedges for strands. Use a prequalified Anchored Wall Contractor to install ground anchors. Define "anchors" as ground, helical or driven anchors.

(C) Temporary MSE Walls

Temporary MSE walls include temporary geosynthetic and wire walls. Define "temporary wall" as a temporary MSE wall and "Temporary Wall Vendor" as the vendor supplying the temporary MSE wall. Define "reinforcement" as geotextile, geogrid, geostrip, welded wire grid or metallic strip reinforcement.

Temporary geosynthetic walls consist of geotextiles or geogrids wrapped behind welded wire facing or geostrips connected to welded wire facing. Define "temporary geotextile wall" as a temporary geosynthetic wall with geotextile reinforcement, "temporary geogrid wall" as a temporary geosynthetic wall with geogrid reinforcement and "temporary geostrip wall" as a temporary geosynthetic wall with geostrip reinforcement.

Temporary wire walls consist of welded wire grid or metallic strip reinforcement connected to welded wire facing. Define "Wire Wall Vendor" as the vendor supplying the temporary wire wall.

(D) Embedment

Define "embedment" for cantilever, braced and anchored shoring as the pile depth below the grade in front of shoring. Define "embedment" for temporary walls as the wall embedment below the grade at the wall face.

(E) Positive Protection

Define "unanchored or anchored portable concrete barrier" as portable concrete barrier (PCB) that meets 2018 Roadway Standard Drawing No. 1170.01. Define "concrete barrier" as unanchored or anchored PCB or an approved equal. Define "temporary guardrail" as temporary steel beam guardrail that meets 2018 Roadway Standard Drawing No. 862.02.

Materials

Refer to the 2018 Standard Specifications.

Item	Section
Concrete Barrier Materials	1170-2
Flowable Fill, Excavatable	1000-6
Geosynthetics	1056
Grout, Type 1	1003
Portland Cement	1024-1
Portland Cement Concrete	1000
Select Materials	1016
Steel Beam Guardrail Materials	862-2
Steel Plates	1072-2
Steel Sheet Piles and H-Piles	1084
Untreated Timber	1082-2
Water	1024-4
Welded Wire Reinforcement	1070-3

Provide Type 6 material certifications for shoring materials in accordance with Article 106-3 of the 2018 Standard Specifications. Use Class IV select material for temporary guardrail and Class A concrete that meets Article 450-2 of the 2018 Standard Specifications or Type 1 grout for drilled-in piles. Provide untreated timber with a thickness of at least 3 inches and a bending stress of at least 1,000 pounds per square inch for timber lagging. Provide steel bracing that meets ASTM A36.

(A) Shoring Backfill

Use Class II, Type 1, Class III, Class V or Class VI select material or material that meets AASHTO M 145 for soil classification A-2-4 with a maximum PI of 6 for shoring backfill except do not use A-2-4 soil for backfill around culverts.

(B) Anchors

Store anchor materials on blocking a minimum of 12 inches above the ground and protect it at all times from damage; and when placing in the work make sure it is free from dirt, dust, loose mill scale, loose rust, paint, oil or other foreign materials. Load, transport, unload and store anchor materials so materials are kept clean and free of damage. Bent, damaged or defective materials will be rejected.

(1) Ground Anchors

Use high-strength deformed steel bars that meet AASHTO M 275 or seven-wire strands that meet ASTM A886 or Article 1070-5 of the 2018 Standard Specifications. Splice bars in accordance with Article 1070-9 of the 2018 Standard Specifications. Do not splice strands. Use bondbreakers, spacers and centralizers that meet Article 6.3.5 of the AASHTO LRFD Bridge Construction Specifications.

Use neat cement grout that only contains cement and water with a water cement ratio of 0.4 to 0.5 which is approximately 5.5 gallons of water per 94 pounds of Portland cement. Provide grout with a compressive strength at 3 and 28 days of at least 1,500 and 4,000 psi, respectively.

(2) Helical Anchors

Use helical anchors with an ICC Evaluation Service, Inc. (ICC-ES) report. Provide couplers, thread bar adapters and bolts recommended by the Anchor Manufacturer to connect helical anchors together and to piles.

(3) Anchorages

Provide steel plates for bearing plates and steel washers, hex nuts, wedge plates and wedges recommended by the Anchor Manufacturer.

(C) Temporary Walls

(1) Welded Wire Facing

Use welded wire reinforcement for welded wire facing, struts and wires. For temporary wire walls, provide welded wire facing supplied by the Wire Wall Vendor or a manufacturer approved or licensed by the vendor. For temporary wire walls with separate reinforcement and facing components, provide connectors (e.g., bars, clamps, plates, etc.) and fasteners (e.g., bolts, nuts, washers, etc.) required by the Wire Wall Vendor.

(2) Geotextiles

Provide Type 2 geotextile for separation and retention geotextiles. Provide Type 5 geotextile for geotextile reinforcement with ultimate tensile strengths in accordance with the accepted submittals.

(3) Geogrid and Geostrip Reinforcement

Use geogrids with a roll width of at least 4 feet. Use geogrids for geogrid reinforcement and geostrips for geostrip reinforcement with an "approved" status code in accordance with the NCDOT Geosynthetic Reinforcement Evaluation Program. The list of approved geogrids and geostrips is available from: connect.ncdot.gov/resources/Geological/Pages/Products.aspx

Provide geogrids and geostrips with design strengths in accordance with the accepted submittals. Geogrids and geostrips are approved for short-term design strengths (3-year design life) in the machine direction (MD) and cross-machine direction (CD) based on material type. Define material type from the website above for shoring backfill as follows:

Material Type	Shoring Backfill
Borrow	A-2-4 Soil

Fine Aggregate	Class II, Type 1 or Class III Select Material
Coarse Aggregate	Class V or VI Select Material

(4) Welded Wire Grid and Metallic Strip Reinforcement

Provide welded wire grid and metallic strip reinforcement supplied by the Wire Wall Vendor or a manufacturer approved or licensed by the vendor. Use welded wire grid reinforcement ("mesh", "mats" and "ladders") that meet Article 1070-3 of the *2018 Standard Specifications* and metallic strip reinforcement ("straps") that meet ASTM A572 or A1011.

Preconstruction Requirements

(A) Concrete Barrier

Define "clear distance" behind concrete barrier as the horizontal distance between the barrier and edge of pavement. The minimum required clear distance for concrete barrier is shown in the plans. At the Contractor's option or if the minimum required clear distance is not available, set concrete barrier next to and up against traffic side of temporary shoring except for barrier above temporary walls. Concrete barrier with the minimum required clear distance is required above temporary walls.

(B) Temporary Guardrail

Define "clear distance" behind temporary guardrail as the horizontal distance between guardrail posts and temporary shoring. At the Contractor's option or if clear distance for cantilever, braced and anchored shoring is less than 4 feet, attach guardrail to traffic side of shoring as shown in the plans. Place ABC in clear distance and around guardrail posts instead of pavement. Do not use temporary guardrail above temporary walls.

(C) Temporary Shoring Designs

Before beginning temporary shoring design, survey existing ground elevations in the vicinity of shoring locations to determine actual design heights (H). Submit PDF files of working drawings and design calculations for temporary shoring designs in accordance with Article 105-2 of the 2018 Standard Specifications. Submit working drawings showing plan views, shoring profiles, typical sections and details of temporary shoring design and construction sequence. Do not begin shoring construction until a design submittal is accepted.

Have cantilever and braced shoring designed, detailed and sealed by an engineer licensed in the state of North Carolina. Use a prequalified Anchored Wall Design Consultant to design anchored shoring. Provide anchored shoring designs sealed by a Design Engineer approved as a Geotechnical Engineer (key person) for an Anchored Wall Design Consultant. Include details in anchored shoring working drawings of anchor locations and lock-off loads, unit grout/ground bond strengths for ground anchors or minimum installation torque and torsional strength rating for helical anchors and if necessary, obstructions extending through shoring or interfering with anchors. Include details in the anchored shoring construction sequence of pile and anchor installation, excavation and anchor testing.

Provide temporary wall designs sealed by a Design Engineer licensed in the state of North Carolina and employed or contracted by the Temporary Wall Vendor. Include details in temporary wall working drawings of geotextile and reinforcement types, locations and directions and obstructions extending through walls or interfering with reinforcement.

(1) Soil Parameters

Design temporary shoring for the assumed soil parameters and groundwater or flood elevations shown in the plans. Assume the following soil parameters for shoring backfill:

(a) Unit weight $(\gamma) = 120 \text{ pcf}$,

(b)	Friction Angle (φ)	Shoring Backfill
	30°	A-2-4 Soil
	34°	Class II, Type 1 or Class III Select Material
	38°	Class V or VI Select Material

- (c) Cohesion (c) = 0 psf.
- (2) Traffic Surcharge

Design temporary shoring for a traffic surcharge of 250 pounds per square foot if traffic will be above and within H of shoring. This traffic surcharge does not apply to construction traffic. Design temporary shoring for any construction surcharge if construction traffic will be above and within H of shoring. Design temporary shoring for a traffic (live load) surcharge in accordance with Article 11.5.6 of the *AASHTO LRFD Bridge Design Specifications*.

(3) Cantilever, Braced and Anchored Shoring Designs

Use shoring backfill for fill sections and voids between cantilever, braced and anchored shoring and the critical failure surface. Use concrete or Type 1 grout for embedded portions of drilled-in H-piles. Do not use drilled-in sheet piles.

Define "top of shoring" for cantilever, braced and anchored shoring as where the grade intersects the back of sheet piles or H-piles and timber lagging. Design cantilever, braced and anchored shoring for a traffic impact load of 2,000 pounds per foot applied 18 inches above top of shoring if concrete barrier is above and next to shoring or temporary guardrail is above and attached to shoring. Extend cantilever, braced and anchored shoring at least 32 inches above top of shoring if shoring is designed for traffic impact. Otherwise, extend shoring at least 6 inches above top of shoring.

Design cantilever, braced and anchored shoring for a maximum deflection of 3 inches if the horizontal distance to the closest edge of pavement or structure is less than H. Otherwise, design shoring for a maximum deflection of 6 inches. Design cantilever and braced shoring in accordance with the plans and AASHTO Guide Design Specifications for Bridge Temporary Works.

Design anchored shoring in accordance with the plans and Article 11.9 of the AASHTO LRFD Bridge Design Specifications. Use a resistance factor of 0.80 for tensile resistance of anchors with bars, strands or shafts. Extend the unbonded length for ground anchors and the shallowest helix for helical anchors at least 5 feet behind the critical failure surface. Do not extend anchors beyond right-of-way or easement limits. If existing or future obstructions such as foundations, guardrail posts, pavements, pipes, inlets or utilities will interfere with anchors, maintain a clearance of at least 6 inches between obstructions and anchors.

(4) Temporary Wall Designs

Use shoring backfill in the reinforced zone of temporary walls. Separation geotextiles are required between shoring backfill and backfill, natural ground or culverts along the sides of the reinforced zone perpendicular to the wall face. For Class V or VI select material in the reinforced zone, separation

geotextiles are also required between shoring backfill and backfill or natural ground on top of and at the back of the reinforced zone.

Design temporary walls in accordance with the plans and Article 11.10 of the AASHTO LRFD Bridge Design Specifications. Embed temporary walls at least 18 inches except for walls on structures or rock as determined by the Engineer. Use a uniform reinforcement length throughout the wall height of at least 0.7H or 6 feet, whichever is longer. Extend the reinforced zone at least 6 inches beyond end of reinforcement. Do not locate the reinforced zone outside right-of-way or easement limits.

Use the simplified method for determining maximum reinforcement loads in accordance with the AASHTO LRFD specifications. For geotextile reinforcement, use geotextile properties approved by the Department or default values in accordance with the AASHTO LRFD specifications. For geogrid and geostrip reinforcement, use approved geosynthetic reinforcement properties available from the website shown elsewhere in this provision. Use geosynthetic properties for the direction reinforcement will be installed, a 3-year design life and shoring backfill to be used in the reinforced zone.

Do not use more than 4 different reinforcement strengths for each temporary geosynthetic wall. Design temporary geotextile walls for a reinforcement coverage ratio (R_c) of 1.0. For temporary geogrid walls with an R_c of less than 1.0, use a maximum horizontal clearance between geogrids of 3 feet and stagger reinforcement so geogrids are centered over gaps in the reinforcement layer below.

For temporary geosynthetic walls, use "L" shaped welded wire facing with 18 to 24 inch long legs. Locate geosynthetic reinforcement so reinforcement layers are at the same level as the horizontal legs of welded wire facing. Use vertical reinforcement spacing equal to facing height. Wrap geotextile or geogrid reinforcement behind welded wire facing and extend reinforcement at least 3 feet back behind facing into shoring backfill. Attach geostrip reinforcement to welded wire facing with a connection approved by the Department.

For temporary wire walls with separate reinforcement and facing components, attach welded wire grid or metallic strip reinforcement to welded wire facing with a connection approved by the Department. For temporary geogrid, geostrip and wire walls, retain shoring backfill at welded wire facing with retention geotextiles and extend geotextiles at least 3 feet back behind facing into backfill.

(D) Preconstruction Meeting

The Engineer may require a shoring preconstruction meeting to discuss the construction, inspection and testing of the temporary shoring. If required and if this meeting occurs before all shoring submittals have been accepted, additional preconstruction meetings may be required before beginning construction of temporary shoring without accepted submittals. The Resident, District or Bridge Maintenance Engineer, Area Construction Engineer, Geotechnical Operations Engineer, Contractor and Shoring Contractor Superintendent will attend preconstruction meetings.

Construction Methods

Control drainage during construction in the vicinity of shoring. Direct run off away from shoring and shoring backfill. Contain and maintain backfill and protect material from erosion.

Install positive protection in accordance with the contract and accepted submittals. Use PCB in accordance with Section 1170 of the *2018 Standard Specifications* and 2018 Roadway Standard Drawing No. 1170.01. Use temporary guardrail in accordance with Section 862 of the *2018 Standard Specifications* and 2018 Roadway Standard Drawing Nos. 862.01, 862.02 and 862.03.

(A) Tolerances

Construct shoring with the following tolerances:

- (1) Horizontal wires of welded wire facing are level in all directions,
- (2) Shoring location is within 6 inches of horizontal and vertical alignment shown in the accepted submittals, and
- (3) Shoring plumbness (batter) is not negative and within 2 degrees of vertical.
- (B) Cantilever, Braced and Anchored Shoring Installation

If overexcavation behind cantilever, braced or anchored shoring is shown in the accepted submittals, excavate before installing piles. Otherwise, install piles before excavating for shoring. Install cantilever, braced or anchored shoring in accordance with the construction sequence shown in the accepted submittals. Remove piles and if applicable, timber lagging when shoring is no longer needed.

(1) Pile Installation

Install piles with the minimum required embedment and extension in accordance with Subarticles 450-3(D) and 450-3(E) of the *2018 Standard Specifications* except that a pile driving equipment data form is not required. Piles may be installed with a vibratory hammer as approved by the Engineer.

Do not splice sheet piles. Use pile excavation to install drilled-in H-piles. After filling holes with concrete or Type 1 grout to the elevations shown in the accepted submittals, remove any fluids and fill remaining portions of holes with flowable fill. Cure concrete or grout at least 7 days before excavating.

Notify the Engineer if refusal is reached before pile excavation or driven piles attain the minimum required embedment. When this occurs, a revised design submittal may be required.

(2) Excavation

Excavate in front of piles from the top down in accordance with the accepted submittals. For H-piles with timber lagging and braced and anchored shoring, excavate in staged horizontal lifts with a maximum height of 5 feet. Remove flowable fill and material in between H-piles as needed to install timber lagging. Position lagging with at least 3 inches of contact in the horizontal direction between the lagging and pile flanges. Do not excavate the next lift until timber lagging for the current lift is installed and if applicable, bracing and anchors for the current lift are accepted. Backfill behind cantilever, braced or anchored shoring with shoring backfill.

(3) Anchor Installation

If applicable, install foundations located behind anchored shoring before installing anchors. Fabricate and install ground anchors in accordance with the accepted submittals, Articles 6.4 and 6.5 of the *AASHTO LRFD Bridge Construction Specifications* and the following unless otherwise approved:

- (a) Materials in accordance with this provision are required instead of materials conforming to Articles 6.4 and 6.5.3 of the AASHTO LRFD Specifications,
- (b) Encapsulation-protected ground anchors in accordance with Article 6.4.1.2 of the AASHTO LRFD specifications are not required, and

- (c) Corrosion protection for unbonded lengths of ground anchors and anchorage covers are not required.
- (d) Mix and place neat cement grout in accordance with Subarticles 1003-5, 1003-6 and 1003-7 of the 2018 Standard Specifications. Measure grout temperature, density and flow during grouting with at least the same frequency grout cubes are made for compressive strength. Perform density and flow field tests in the presence of the Engineer in accordance with American National Standards Institute/American Petroleum Institute Recommended Practice 13B-1 (Section 4, Mud Balance) and ASTM C939 (Flow Cone), respectively.

Install helical anchors in accordance with the accepted submittals and Anchor Manufacturer's instructions. Measure torque during installation and do not exceed the torsional strength rating of the helical anchor. Attain the minimum required installation torque and penetration before terminating anchor installation. When replacing a helical anchor, embed last helix of the replacement anchor at least 3 helix plate diameters past the location of the first helix of the previous anchor.

(4) Anchor Testing

Proof test and lock-off anchors in accordance with the accepted submittals and Article 6.5.5 of the *AASHTO LRFD Bridge Construction Specifications* except for the acceptance criteria in Article 6.5.5.5. For the AASHTO LRFD specifications, "ground anchor" refers to a ground or helical anchor and "tendon" refers to a bar, strand or shaft.

(a) Anchor Acceptance

Anchor acceptance is based in part on the following criteria.

- (i) For ground and helical anchors, total movement is less than 0.04 inches between the 1 and 10 minute readings or less than 0.08 inches between the 6 and 60 minute readings.
- (ii) For ground anchors, total movement at maximum test load exceeds 80% of the theoretical elastic elongation of the unbonded length.

(b) Anchor Test Results

Submit PDF files of anchor test records including movement versus load plots for each load increment within 24 hours of completing each row of anchors. The Engineer will review the test records to determine if the anchors are acceptable.

If the Engineer determines an anchor is unacceptable, revise the anchor design or installation methods. Submit a revised anchored shoring design for acceptance and provide an acceptable anchor with the revised design or installation methods. If required, replace the anchor or provide additional anchors with the revised design or installation methods.

(C) Temporary Wall Installation

Excavate as necessary for temporary walls in accordance with the plans and accepted submittals. If applicable, install foundations located in the reinforced zone before placing shoring backfill or reinforcement unless otherwise approved. Notify the Engineer when foundation excavation is complete. Do not place shoring backfill or reinforcement until excavation dimensions and foundation material are approved.

Erect welded wire facing so the wall position is as shown in the plans and accepted submittals. Set welded wire facing adjacent to each other in the horizontal and vertical direction to completely cover the wall face with facing. Stagger welded wire facing to create a running bond by centering facing over joints in the row below.

Attach geostrip reinforcement to welded wire facing and wrap geotextile reinforcement and retention geotextiles behind welded wire facing as shown in the plans and accepted submittals. Cover geotextiles with at least 3" of shoring backfill. Overlap adjacent geotextile reinforcement and retention and separation geotextiles at least 18 inches with seams oriented perpendicular to the wall face. Hold geotextiles in place with wire staples or anchor pins as needed.

Place reinforcement within 3 inches of locations shown in the plans and accepted submittals. Before placing shoring backfill, pull geosynthetic reinforcement taut so it is in tension and free of kinks, folds, wrinkles or creases. Install reinforcement with the direction shown in the plans and accepted submittals. For temporary wire walls with separate reinforcement and facing components, attach welded wire grid or metallic strip reinforcement to welded wire facing as shown in the accepted submittals. Do not splice or overlap reinforcement so seams are parallel to the wall face. Contact the Engineer when unanticipated existing or future obstructions such as foundations, pavements, pipes, inlets or utilities will interfere with reinforcement.

Place shoring backfill in the reinforced zone in 8 to 10 inch thick lifts. Compact A-2-4 soil and Class II, Type 1 and Class III select material in accordance with Subarticle 235-3(C) of the 2018 Standard Specifications. Use only hand operated compaction equipment to compact backfill within 3 feet of welded wire facing. At a distance greater than 3 feet, compact shoring backfill with at least 4 passes of an 8 to 10 ton vibratory roller in a direction parallel to the wall face. Smooth wheeled or rubber tired rollers are also acceptable for compacting backfill. Do not use sheepsfoot, grid rollers or other types of compaction equipment with feet. Do not displace or damage reinforcement when placing and compacting shoring backfill. End dumping directly on geosynthetics is not permitted. Do not operate heavy equipment on reinforcement until it is covered with at least 8 inches of shoring backfill. Replace any damaged reinforcement to the satisfaction of the Engineer.

Backfill for temporary walls outside the reinforced zone in accordance with Article 410-8 of the 2018 Standard Specifications. Bench temporary walls into the sides of excavations where applicable. For temporary geosynthetic walls with top of wall within 5 feet of finished grade, remove top facing and incorporate top reinforcement layer into fill when placing fill in front of wall. Temporary walls remain in place permanently unless otherwise required.

Measurement and Payment

Temporary Shoring will be measured and paid in square feet. Temporary walls will be measured as the square feet of exposed wall face area. Cantilever, braced or anchored shoring will be measured as the square feet of exposed shoring face area with the shoring height equal to the difference between the top and bottom of shoring elevations. Define "top of shoring" as where the grade intersects the back of sheet piles or H-piles and timber lagging. Define "bottom of shoring" as where the grade intersects front of sheet piles or H-piles and timber lagging. No measurement will be made for any embedment, shoring extension above top of shoring or pavement thickness above temporary walls.

The contract unit price for *Temporary Shoring* will be full compensation for providing shoring designs, submittals and materials, excavating, backfilling, hauling and removing excavated materials and supplying all labor, tools, equipment and incidentals necessary to construct temporary shoring.

No payment will be made for temporary shoring not shown in the plans or required by the Engineer including shoring for OSHA reasons or the Contractor's convenience. No value engineering proposals will be accepted based solely on revising or eliminating shoring locations shown in the plans or estimated quantities shown in the bid item sheets as a result of actual field measurements or site conditions.

PCB will be measured and paid in accordance with Section 1170 of the 2018 Standard Specifications. No additional payment will be made for anchoring PCB for temporary shoring. Costs for anchoring PCB will be incidental to temporary shoring.

Temporary guardrail will be measured and paid for in accordance with Section 862 of the 2018 Standard Specifications.

Payment will be made under:

Pay ItemTemporary Shoring

Pay Unit Square Foot

SP-12, ASPHALT/CONCRETE DRIVEWAY REPLACEMENT

1.0 DESCRIPTION

Work covered by this special provision consists of all labor, materials, tools, equipment, including saw cut, milling, excavation, removal and disposal of existing asphalt or concrete driveways and curb, and driveway pavement replacement with 8" compacted ABC base stone and 2.5" S9.5B surface course bituminous paving or 6" thick 3600 PSI concrete to join and match the existing pavement, curb to match existing type and layout, and all else required for the installation of the asphalt driveway replacement complete, and placed into satisfactory service, in accordance with the Contract Documents and Plans; and all other costs not included under other bid items. The width of pay limit and other details shall be as indicated on NCDOT Utility Cut Replacement Standard Detail or as directed by the Engineer.

Existing driveways may be asphalt, concrete or a combination of both. Replacement will be done to match the primary existing driveway material.

2.0 MEASUREMENT AND PAYMENT

Asphalt/Concrete Driveway Replacement will be paid for at the unit price bid.

Payment will be made under:

Pay ItemPay UnitAsphalt/Concrete Driveway ReplacementSY

SP-13, GRAVEL DRIVEWAY REPLACEMENT

1.0 DESCRIPTION

Work covered by this special provision consists of all labor, materials, tools, equipment, including excavation and replacement of driveways with a minimum 8" of ABC stone or material to match the existing stone gradation and color, and all else required for the installation of the gravel driveway replacement complete and placed into satisfactory service, in accordance with the Contract Documents and Plans; and all other costs not included under other bid items. The width of pay limit shall be as indicated on NCDOT Utility Cut Replacement Standard Detail or as directed by the Engineer.

2.0 MEASUREMENT AND PAYMENT

Gravel Driveway Replacement will be paid for at the unit price bid.

Payment will be made under:

Pay ItemPay UnitGravel Driveway ReplacementSY

SP-14, RESET EXISTING MAILBOX AND POST WTH OPTIONAL NEW POST:

Description

The Contractor shall reset the existing mailbox and post unless the post is in poor condition or results in excessive sidewalk encroachment; then Contractor shall obtain City of Concord's approval to replace the post and install the new replacement post with the existing mailbox. The new post shall match existing size (when possible), material and finish. Contractor shall use an 8" diameter PVC sleeve when installing a post on new concrete sidewalk.

Materials

Refer to Division 10 of the NCDOT Standard Specifications.

Construction Methods

The Contractor shall relocate all mailboxes as required by section 107-11 of the NCDOT Standard Specifications for Roads and Structures and shall coordinate this work with the U.S. Postal Service. Sleeves shall be used to reset posts on the new sidewalk.

Measurement and Payment

Reset Existing Mailbox and Post will be measured and paid at the unit price per each mailbox satisfactorily removed and reinstalled. Such payment includes, but is not limited to, removal; materials, including sleeve; labor; and equipment.

Reset Mailbox with New Post will be measured and paid at the unit price per each mailbox satisfactorily removed and reinstalled. using a new post. Such payment includes, but is not limited to, removal; materials, including sleeve; labor; and equipment.

Payment will be made under:

Pay Item	Pay Unit
Reset Existing Mailbox and Post	Each
Reset Mailbox with New Post	Each

SP-15, SAFETY FENCE AND JURISDICTIONAL FLAGGING:

1.0 DESCRIPTION

Safety Fence shall consist of furnishing materials, installing and maintaining polyethylene or polypropylene fence along the outside riparian buffer, wetland, or water boundary, or other boundaries located within the construction corridor to mark the areas that have been approved to infringe within the buffer, wetland, endangered vegetation, culturally sensitive areas or water. The fence shall be installed prior to any land disturbing activities.

Interior boundaries for jurisdictional areas noted above shall be delineated by stakes and highly visible flagging.

Jurisdictional boundaries at staging areas, waste sites, or borrow pits, whether considered outside or interior boundaries shall be delineated by stakes and highly visible flagging.

2.0 MATERIALS

(A) Safety Fencing

Polyethylene or polypropylene fence shall be a highly visible preconstructed safety fence approved by the Engineer. The fence material shall have an ultraviolet coating.

Either wood posts or steel posts may be used. Wood posts shall be hardwood with a wedge or pencil tip at one end, and shall be at least 5 ft. in length with a minimum nominal 2" x 2" cross section. Steel posts shall be at least 5 ft. in length, and have a minimum weight of 0.85 lb/ft of length.

(B) Boundary Flagging

Wooden stakes shall be 4 feet in length with a minimum nominal 3/4" x 1-3/4" cross section. The flagging shall be at least 1" in width. The flagging material shall be vinyl and shall be orange in color and highly visible.

3.0 CONSTRUCTION METHODS

No additional clearing and grubbing is anticipated for the installation of this fence. The fence shall be erected to conform to the general contour of the ground.

(A) Safety Fencing

Posts shall be set at a maximum spacing of 10 ft., maintained in a vertical position and hand set or set with a post driver. Posts shall be installed a minimum of 2 ft. into the ground. If hand set, all backfill material shall be thoroughly tamped. Wood posts may be sharpened to a dull point if power driven. Posts damaged by power driving shall be removed and replaced prior to final acceptance. The tops of all wood posts shall be cut at a 30-degree angle. The wood posts may, at the option of the Contractor, be cut at this angle either before or after the posts are erected.

The fence geotextile shall be attached to the wood posts with one 2" galvanized wire staple across each cable or to the steel posts with wire or other acceptable means.

Place construction stakes to establish the location of the safety fence in accordance with Article 105-9 or Article 801-1 of the *Standard Specifications*. No direct pay will be made for the staking of the safety fence. All stakeouts for safety fence shall be considered incidental to the work being paid for as "Construction Surveying", except that where there is no pay item for construction surveying, all safety fence stakeout will be performed by state forces.

The Contractor shall be required to maintain the safety fence in a satisfactory condition for the duration of the project as determined by the Engineer.

(B) Boundary Flagging

Boundary flagging delineation of interior boundaries shall consist of wooden stakes on 25 feet maximum intervals with highly visible orange flagging attached. Stakes shall be installed a minimum of 6" into the ground. Interior boundaries may be staked on a tangent that runs parallel to buffer but must not encroach on the buffer at any location. Interior boundaries of hand clearing shall be identified with a different colored flagging to distinguish it from mechanized clearing.

Boundary flagging delineation of interior boundaries will be placed in accordance with Article 105-9 or Article 801-1 of the *Standard Specifications*. No direct pay will be made for delineation of the interior boundaries. This delineation will be considered incidental to the work being paid for as *Construction Surveying*, except that where there is no pay item or construction surveying the cost of boundary flagging delineation shall be included in the unit prices bid for the various items in the contract. Installation for delineation of all jurisdictional boundaries at staging areas, waste sites, or borrow pits shall consist of wooden stakes on 25 feet maximum intervals with highly visible orange flagging attached. Stakes shall be installed a minimum of 6" into the ground. Additional flagging may be placed on overhanging vegetation to enhance visibility but does not substitute for installation of stakes.

Installation of boundary flagging for delineation of all jurisdictional boundaries at staging areas, waste sites, or borrow pits shall be performed in accordance with Subarticle 230-4(B)(5) or Subarticle 802-2(F) of the *Standard Specifications*. No direct pay will be made for this delineation, as the cost of same shall be included in the unit prices bid for the various items in the contract.

The Contractor shall be required to maintain alternative stakes and highly visible flagging in a satisfactory condition for the duration of the project as determined by the Engineer.

4.0 MEASUREMENT AND PAYMENT

Payment will be made under:

Safety Fence will be measured and paid as the actual number of linear feet of polyethylene or polypropylene fence installed in place and accepted. Such payment will be full compensation including but not limited to furnishing and installing fence geotextile with necessary posts and post bracing, staples, tie wires, tools, equipment and incidentals necessary to complete this work.

SAFETY FENCE		LF

NOTICE OF AWARD

ТО:			
FROM:	City of Concord City Council (OWNE P.O. Box 308 35 Cabarrus Ave. W Concord, North Carolina 28026-0308	R)	
PROJECT:	Old Charlotte Rd. WL Rep Project No. 2023-042	olacement	
	eby notified that the bid submitted by your submitted by your submitted by John School 17, 2024		I project in response to the City
		and	
(\$) has been accepted.		
to furnish ar	eby required to execute the formal AGR and all Contractor's Bond(s), Certific tents pertaining to the work as designated	ate of Insurance and P	ower of Attorney(s) along with
to the work be entitled to to award the	execute said AGREEMENT and to fur- within ten (10) days from the date of de consider all your rights arising out of t work covered by your proposal to anoth may see fit.	livery of this NOTICE he Owner's acceptance	OF AWARD, said Owner will e of your bid as abandoned and
Dated this t	he day of	, 20	
City of Cond	cord, North Carolina	CONTRACTOR	
		_	
	Manager	T: 1	
Tiue. City	- irianagei	ACCEPTANCE OF N	OTICE OF AWARD
Receipt of th	ne above NOTICE OF AWARD is hereb	y acknowledged this t	he day of

NOTICE TO PROCEED

TO:	
FROM:	City of Concord City Council (OWNER) P.O. Box 308 35 Cabarrus Ave. W Concord, North Carolina 28026-0308
PROJECT:	Old Charlotte Rd. WL Replacement Project No. 2023-042
Contract Am	ount:and/100 DOLLARS
(\$).
of your Certi	by notified to commence work on or before the day of, 20, pending acceptance ificate of Insurance and any other required documents, and are to fully complete the work by of, 20
set forth in t	final completion date is therefore the day of, 20, and a the above named project's schedule unless an extension is granted by the City of Concorrengineering in writing.
	City of Concord, North Carolina
	By:
	Title: City Manager
	Dated this the day of, 20

STANDARD FORM CONSTRUCTION CONTRACT

This contract (together with all exhibits as	nd valid amendments, the "Agreement" or the "Contract") is made
and entered into as of the day of	, 20, by the City of CONCORD ("City") and
("Contractor"), (() a corporation, () a professional corporation, () a professional
association, () a limited partnership, () a sole p	proprietorship, or () a general partnership; organized and existing
under the laws of the State of	·

Sec. 1. <u>Background and Purpose</u>.

The **2023-042 Old Charlotte Rd. WL Replacement** project consists of the installation of approximately 1488 ± linear feet of 14" HDPE water main, replacing the existing 12" water line for the purpose of improving the water supply system.

Sec. 2. <u>Services and Scope to be Performed.</u> The Contractor shall provide the services at the charges set forth either in this paragraph or in Exhibit "A". Additional exhibits may be used to further define this Agreement when the Contractor and City so agree. Any additional exhibits shall be designated as exhibits to the Agreement with capitalized, sequential letters of the alphabet, shall be attached hereto and incorporated herein by reference as if the same were fully recited, and shall become terms of this Agreement upon execution by both parties.

In this Contract, "services" means the services that the Contractor is required to perform pursuant to this Contract and all of the Contractor's duties to the City that arise out of this Contract. Any amendments, corrections, or change orders by either party must be made in writing signed in the same manner as the original. (This form may be used for amendments and change orders.) The City reserves the right to refuse payment for any work outside that authorized herein or pursuant to a duly approved amendment or change order.

- **Sec. 3.** Complete Work without Extra Cost. Unless otherwise provided, the Contractor shall obtain and provide, without additional cost to the City, all labor, materials, equipment, transportation, facilities, services, permits, and licenses necessary to perform the Work.
- Sec. 4. <u>Compensation</u>. The City shall pay the Contractor for the Work as described in this paragraph below OR as described in Exhibit "A" attached. In the event of a conflict, the provisions of this paragraph shall control. Any additional expenses or charges shall only be paid after both the City and the Contractor agree to and execute a written change order. The City shall not be obligated to pay the Contractor any fees, payments, expenses or compensation other than those authorized in this Contract or in a duly-approved change order. All payments shall be deemed inclusive of tax and other obligations.
- Sec. 4a. Retainage. The City shall withhold no retainage on Contracts having a "total project cost" of less than \$100,000.00. The City may withhold retainage on contracts having a total project cost between \$100,000 and \$200,000. The City shall withhold retainage on contracts whose total project cost exceeds \$300,000. When withheld, retainage shall equal no more than five percent of each progress payment. When the project is fifty per cent complete, the City shall not retain anything from future project payments provided that (i) the surety concurs in writing, (ii) the Contractor continues to perform satisfactorily, (iii) any non-conforming work identified in writing by the architect, engineer(s) or City has been corrected by the Contractor and accepted by the architect, engineer(s) or City. However, if the City determines that the Contractor's performance is unsatisfactory, the City may withhold up to five percent retainage from each project payment. The City may withhold additional amounts above five percent for unsatisfactory job progress, defective construction not remedied, disputed work, third party claims filed against the owner or reasonable evidence that a third-party claim will be filed.

Definitions:

"Total Project Cost": Total value of the Contract and any approved change orders or amendments.

"Project is Fifty Percent Complete": When the Contractor's validly-ised gross project invoices (excluding the value of the materials stored off-site) equal or exceed fifty percent of the value of the Contract, except that the value of

materials stored on-site shall not exceed twenty percent of the Contractor's gross project invoices for the purpose of determining whether the project is fifty percent complete.

Sec. 5. Term. The Contractor shall commence work within ten (10) days of the date of its receipt of written Notice to Proceed from the City. The date that is ten (10) days from the date of the Contractor's receipt of the Notice to Proceed shall be the "Commencement Date." All work as set forth in the Scope of Services in Exhibit "A" shall be completed within One-hundred-eighty (180) calendar days of the Commencement Date. The date that is One-hundred-eighty (180) calendar days from the Commencement Date shall be the "Completion Date." Time is of the essence with regard to this Project. If Contractor's obligations are not completed by the Completion Date, the City reserves the right to nullify this Agreement, order the Contractor to immediately cease all work under this Agreement and vacate the premises, and to seek professional services equivalent to those outlined in Exhibit "A." The Contractor shall be held accountable for all damages incurred by the City as a consequence of the missed Completion Date. The exercise of any of these rights by the City shall not be interpreted to prejudice any other rights the City may have under this Agreement or in law or equity. This Contract shall not be automatically extended unless agreed to in writing by the City or as provided in Exhibit "A".

Sec. 6. Contractor's Billings to City. Payments will be made in accordance with the schedule found in this section below OR attached at Exhibit "A". Contractor shall submit an original pay request (invoice) to the City Purchasing Agent by the first of each month in order to expedite payment. Upon receipt of the request the City Purchasing Agent shall verify the amounts and if correct forward the request to the Accounts Receivable Division of the Finance Dept. Final payment on the Contract shall be made in 45 days, except in the case of retainage. Within 60 days after the submission of the final pay request, the City (with the written consent of the surety) shall release to the Contractor all retainage payments IF the City receives a certificate of substantial completion from the architect, engineer or designer-in-charge of the project OR the City receives beneficial occupancy and use of the project. In either case, the City may retain up to 2.5 times the estimated value of the work to be completed or corrected.

Sec. 7. <u>Insurance.</u> Contractor shall maintain and cause all sub-contractors to maintain insurance policies at all times with minimum limits as follows:

<u>Coverage</u> Workers' Compensation	\$500,00	um Limits 00 each accident, \$500,000 bodily injury by disease each ee, \$500,000 bodily injury by disease policy limit
General Liability	\$1,000,000 per occurrence regardless of the contract size	
Automobile Liability	\$1,000,000 per occurrence regardless of the contract size	
Umbrella		\$1,000,000 per occurrence if contract does not exceed 180 days and does not exceed \$500,000; otherwise,
		\$2,000,000 per occurrence

Contractor shall provide a Certificate of Insurance to the City listing the City as an additional insured. Such Certificate shall be in a form acceptable to the City.

Sec. 8. <u>Documentation Requirements:</u>

A. Contractor shall provide the City with a **Certificate of Insurance** for review prior to the issuance of any contract or Purchase Order. All Certificates of Insurance will require written notice by the insurer or Contractor's agent in the event of cancellation, reduction or other modifications of coverage by the insurer. Such notice shall be not less than 30 days for nonrenewal by the insurer, not less than 10 days for cancellation due to nonpayment of the premium and as soon as possible for all other types of modifications. In addition to the notice requirement above, Contractor shall provide the City with written notice of cancellation, reduction, or other modification of coverage of insurance whether instigated by the insurer or by the Contractor immediately upon Contractor's receipt of knowledge of such modifications. Upon failure of the Contractor to provide such notice, Contractor assumes sole responsibility for all loses incurred by the City for which insurance would have provided coverage. The insurance certificate shall

be for the insured period in which the initial contract period begins and shall be renewed by the Contractor for each subsequent renewal period of the insurance for so long as the contract remains in effect.

The City shall be named as an **additional insured** on all policies except Workers' Compensation and it is required that coverage be placed with "A" rated insurance companies acceptable to the City. Statement should read, "City of Concord is added as an additional insured as evidenced by an endorsement attached to this certificate." Failure to maintain the required insurance in force may be cause for termination of this Agreement. In the event that the Contractor fails to maintain and keep in force the insurance herein required, the City has the right to cancel and terminate the Agreement without notice.

B. Contractor shall provide a completed W-9 form to the City prior to execution by the City of this Agreement.

Sec. 9. Performance of Work by Contractor.

- (a) The Contractor warrants that all work performed under this Contract conforms to the Contract requirements and is free of any defect in equipment, material, or design furnished, or workmanship performed by the Contractor or any subcontractor or supplier at any tier. This warranty shall continue for a period of 1 year from the date of issuance by the City of written final completion of the work.
- (b) The Contractor shall remedy at the Contractor's expense any failure to conform, or any defect. In addition, the Contractor shall remedy at the Contractor's expense any damage to City owned or controlled real or personal property, when that damage is the result of--
 - (1) The Contractor's failure to conform to contract requirements; or
 - (2) Any defect of equipment, material, workmanship, or design furnished.
- (c) The Contractor shall restore any work damaged in fulfilling the terms and conditions of this clause. The Contractor's warranty with respect to work repaired or replaced will run for 1 year from the date of repair or replacement.
- (d) The City shall notify the Contractor, in writing, within a reasonable time, not to exceed 30 days, after the discovery of any failure, defect, or damage.
- (e) If the Contractor fails to remedy any failure, defect, or damage within a reasonable time, not to exceed 30 days unless otherwise agreed in writing and signed by the City Manager or his designee, after receipt of notice, the City shall have the right to replace repair, or otherwise remedy the failure, defect, or damage at the Contractor s expense.
- (f) With respect to all warranties, express or implied, from subcontractors, manufacturers, or suppliers for work performed and materials furnished under this Contract, the Contractor shall--
 - (1) Obtain all warranties that would be given in normal commercial practice,
 - (2) Require all warranties to be executed, in writing, for the benefit of the City, if directed to do so by the City; and
 - (3) Enforce all warranties for the benefit of the City, if directed to do so by the City
- (g) In the event the Contractor's warranty has expired, the City may bring suit at its expense to enforce a subcontractor's, manufacturer's, or supplier's warranty.

- (h) Unless a defect is caused by the negligence of the Contractor or subcontractor or supplier at any tier, the Contractor shall not be liable for the repair of any defects of material or design furnished by the City nor for the repair of any damage that results from any defect in City-furnished material or design.
- **Sec. 10.** Performance of Work by City. If the Contractor fails to perform the Work in accordance with the schedule referred to in Exhibit "A", the City may, in its discretion, perform or cause to be performed some or all of the Work, and doing so shall not waive any of the City's rights and remedies. Before doing so, the City shall give the Contractor reasonable notice of its intention. The Contractor shall reimburse the City for all costs incurred by the City in exercising its right to perform or cause to be performed some or all of the Work pursuant to this section.
- **Sec. 11.** Attachments. Additional exhibits may be used to further define this Agreement when the Contractor and City so agree. Any additional exhibits shall be designated as exhibits to the Agreement with capitalized, sequential letters of the alphabet, shall be attached hereto and incorporated herein by reference as if the same were fully recited, and shall become terms of this Agreement upon execution by both parties.

The following attachments are made a part of this Contract and incorporated herein by reference:

- (a) Exhibit "A" Bid Form
- (b) Exhibit "B" Standard Form of Performance Bond
- (c) Exhibit "C" Special Provisions
- (d) Exhibit "D" Contractor must execute the Affidavit attached as Exhibit D, attesting to compliance with state and federal laws related to E-Verify.
- (e) Exhibit "E" Tax Form(s).
- (f) Exhibit "F" Certificate of Insurance.
- (g) Exhibit "G" Drawings

In case of conflict between an attachment and the text of this contract excluding the attachment, the text of this contract shall control. Any attachment that materially alters the standard terms contained herein must be reviewed by the City Attorney and approved by the City in writing.

Sec. 12. <u>Notice.</u> (a) All notices and other communications required or permitted by this Contract shall be in writing and shall be given either by personal delivery, fax, or certified United States mail, return receipt requested, addressed as follows:

To the City:

To the Contractor:

Jacklyn Deal, Director of Engineering VaLerie Kolczynski, Esq.

City of Concord City Attorney
P.O. Box 308 PO Box 308
Concord, NC 28026 Concord, NC 28026

Fax Number: (704) 786-4521 Fax Number: (704) 784-1791

- (b) <u>Change of Address, Date Notice Deemed Given:</u> A change of address, fax number, or person to receive notice may be made by either party by notice given to the other party. Any notice or other communication under this Contract shall be deemed given at the time of actual delivery, if it is personally delivered or sent by fax. If the notice or other communication is sent by US Mail, it shall be deemed given upon the third calendar day following the day on which such notice or other communication is deposited with the US Postal Service or upon actual delivery, whichever first occurs.
- **Sec. 13.** Indemnification. To the maximum extent allowed by law, the Contractor shall defend, indemnify, and save harmless the City of Concord, its agents, officers, and employees, from and against all charges that arise in any manner from, in connection with, or out of this Contract as a result of the acts or omissions of the Contractor or subcontractors or anyone directly or indirectly employed by any of them or anyone for whose acts any of them may be liable except for damage or injury caused solely by the negligence of the City its agents, officers, or employees. In performing its duties under this section, the Contractor shall at its sole expense defend the City of Concord, its agents, officers, and employees with legal counsel reasonably acceptable to City. As used in this subsection "Charges" means claims, judgments, costs, damages, losses, demands, liabilities, duties, obligations, fines, penalties, royalties, settlements, expenses, interest, reasonable attorney's fees, and amounts for alleged violations of sedimentation pollution, erosion control, pollution, or other environmental laws, regulations, ordinances, rules, or orders. Nothing in this section shall affect any warranties in favor of the City that are otherwise provided in or arise out of this Contract. This section is in

addition to and shall be construed separately from any other indemnification provisions that may be in this Contract. This section shall remain in force despite termination of this Contract (whether by expiration of the term or otherwise) and termination of the services of the Contract under this Contract.

Sec. 14. Corporate Status. If the Contractor is dissolved or suspended and the Contractor does not notify the City of such dissolution within three (3) business days from date of dissolution or suspension, and/or the corporate status is not reinstated within thirty (30) days, this Contract, at the sole option of the City and without prejudice to City's other remedies, shall be declared null and void or the Contractor shall execute a new contract showing the Contractor's correct legal entity.

Sec. 15. Miscellaneous.

- (a) <u>Choice of Law and Forum</u>. This Contract shall be deemed made in Cabarrus County, North Carolina. This Contract shall be governed by and construed in accordance with the laws of North Carolina. The exclusive forum and venue for all actions arising out of this Contract shall be the appropriate division of the North Carolina General Court of Justice, in Cabarrus County. Such actions shall neither be commenced in nor removed to federal court. This section shall not apply to subsequent actions to enforce a judgment entered in actions heard pursuant to this section.
- (b) <u>Waiver</u>. No action or failure to act by the City shall constitute a waiver of any of its rights or remedies that arise out this Contract, nor shall such action or failure to act constitute approval of or acquiescence in a breach thereunder, except as may be specifically agreed in writing.
- (c) <u>Performance of Government Functions.</u> Nothing contained in this Contract shall be deemed or construed so as to in any way estop, limit, or impair the City from exercising or performing any regulatory, policing, legislative, governmental, or other powers or functions.
- (d) <u>Severability.</u> If any provision of this Contract shall be unenforceable, the remainder of this Contract shall be enforceable to the extent permitted by law.
- (e) <u>Assignment, Successors and Assigns.</u> Without the City's written consent, the Contractor shall not assign (which includes to delegate) any of its rights (including the right to payment) or duties that arise out this Contract. Unless the City otherwise agrees in writing, the Contractor and all assigns shall be subject to all of the City's defenses and shall be liable for all of the Contractor's duties that arise out of this Contract and all of the City's claims that arise out of this Contract. Without granting the Contractor the right to assign, it is agreed that the duties of the Contractor that arise out of this Contract shall be binding upon it and its heirs, personal representatives, successors, and assigns.
 - (f) Compliance with Law. In performing all of the Work, the Contractor shall comply with all applicable law. Without limitation, Contractor shall comply with the requirements of Article 2, Chapter 64 (Verification of Work Authorization) of the North Carolina General Statutes relating to E-Verify. Further, if Contractor utilizes a subcontractor, Contractor shall require the subcontractor to comply with the requirements of Article 2 of Chapter 64 of the General Statutes. Pursuant to the requirements of the Iran Divestment Act, N.C.G.S. § 143C-6A-1, et. seq., Contractor certifies that that as of the Effective Date of this Agreement, Contractor is not on the Final Divestment List as created by the State Treasurer in compliance with N.C.G.S. § 143-6A-4 and located at www.nctreasurer.com/Iran. Furthermore, Contractor agrees that it will not enter into any subcontracts for the performance of this Agreement with any entity on the Final Divestment List.
 - (g) <u>City Policy.</u> THE CITY OPPOSES DISCRIMINATION ON THE BASIS OF RACE AND SEX AND URGES ALL OF ITS CONTRACTORS TO PROVIDE A FAIR OPPORTUNITY FOR MINORITIES AND WOMEN TO PARTICIPATE IN THEIR WORK FORCE AND AS SUBCONTRACTORS AND VENDORS UNDER CITY CONTRACTS.
 - (h) <u>EEO Provisions</u>. During the performance of this Contract the Contractor agrees as follows: (1) The Contractor shall not discriminate against any employee or applicant for employment because of race, color, religion, sex, national origin, political affiliation or belief, age, or disability. The Contractor shall take affirmative action to insure that applicants are employed and that employees are treated equally during employment, without regard to race, color, religion, sex, national origin, political affiliation or belief, age, or disability. The Contractor shall post in conspicuous places available to employees and applicants for employment, notices setting forth these EEO provisions. (2) The Contractor in all solicitations or advertisements for employees placed by or on behalf of the Contractor, state all qualified applicants will receive consideration for employment without regard to race, color, religion, sex, national origin, political affiliation or belief, age, or disability.
- (i) No Third Party Right Created. This Contract is intended for the benefit of the City and the Contractor and not any other person.
- (j) <u>Principles of Interpretation.</u> In this Contract, unless the context requires otherwise the singular includes the plural and the plural the singular. The pronouns "it" and "its" include the masculine and feminine. Reference to

statutes or regulations include all statutory or regulatory provisions consolidating, amending, or replacing the statute or regulation. References to contracts and agreements shall be deemed to include all amendments to them. The word "person" includes natural persons, firms, companies associations, partnerships, trusts, corporations, governmental agencies and units, and any other legal entities.

- (k) <u>Modifications, Entire Agreement.</u> A modification of this Contract is not valid unless signed by both parties and otherwise in accordance with requirements of law. Further, a modification is not enforceable against the City unless the City Manager or other duly authorized official signs it for the City. This Contract contains the entire agreement between the parties pertaining to the subject matter of this Contract. With respect to that subject matter, there are no promises, agreements, conditions, inducements, warranties, or understandings, written or oral, expressed or implied, between the parties, other than as set forth or referenced in this Contract.
- (l) <u>Corporate Seal.</u> If a corporate seal is included by any party to this Contract, it is only for authentication purposes. This Contract is not signed under seal.
- (m) <u>No Employment Relationship</u>. For all matters relating to this Agreement, Contractor shall be deemed an Independent Contractor. Nothing in this Agreement shall be construed in such a manner as to create an employee-employer relationship between City and Contractor.

(The following section applies to construction contracts only if the total amount of contracts awarded for the project is \$300,000 or more.)

Sec. 16. Bonding. Both performance and payment bonds for the full amount of this Contract are required to be attached. Instead of bonds, you may submit a deposit of money, certified check or government securities for the full amount of the Contract. The performance bond shall have a value equal to 100% of this Contract. This bond shall be conditioned upon faithful performance of the Contract in accordance with the plans, specifications and conditions of the Contract. The performance bond shall be solely for the protection of the City. The payment bond shall be in an amount equal to 100% of the Contract, and conditioned upon the prompt payment for all labor or materials for which a contractor or subcontractor is liable. The payment bond shall be solely for the protection of the persons furnishing materials or performing labor for which a contractor, subcontractor or construction manager at risk is liable.

When the total amount of contracts awarded for any project exceeds three hundred thousand dollars (\$300,000), performance and payment bonds are required from any contractor or construction manager at risk with a contract amount of or exceeding fifty thousand dollars (\$50,000).

Sec. 17. <u>Dispute Resolution</u>. It is understood and agreed that NCGS 143-128(fl-g) requires that disputes arising under an agreement for the erection, construction, alteration or repair of a building be subject to a dispute resolution process specified by the City. The amount in controversy shall be at least \$15,000.00 before this dispute resolution procedure may be used. In compliance with this statutory provision, the City specifies this Section as the dispute resolution process to be used on this Project. It is further understood and agreed that this dispute resolution process is based on non-binding mediation and will only be effective to the extent that the Parties to any mediated dispute participate in the mediation in good faith. It is also understood and agreed that the City is under no obligation under any circumstance to secure or enforce the participation of any other Party in the mediation of any dispute subject to this Section and NCGS 143-128(fl-g).

This Section 17 does not apply to:

- (a) The purchase and erection of prefabricated or relocatable buildings or portions of such buildings, except that portion of the work that must be performed at the construction site; or
- (b) The erection, construction alteration or repair of a building when the cost of such building is \$300,000 or less.
- 17.1 Any dispute arising between or among the Parties listed in Section 17.3 that arises from an agreement to construct the Project, including without limitation a breach of such agreement, shall be subject to non-binding mediation administered by the American Arbitration Association under its Construction Industry Mediation Rules ("Rules"), except as otherwise expressly set forth in this Section. To the extent any provision of the Rules is inconsistent with the provisions of this Section, the provisions of this Section shall control. The mediation provided in this Section shall be used pursuant to this Agreement and NCGS 143-128(f1-g) and is in lieu of any dispute resolution process adopted by the North Carolina State Building Commission, which process shall not apply to this Project.

- 17.2 For purposes of this Section the following definitions shall apply:
 - a. Agreement to construct the Project means an agreement to construct the Project that is subject to the requirements of NCGS 143-128 and does not include any agreement related to the Project that is not subject to said statute.
 - b. *Construct* or *construction* refers to and includes the erection, construction, alteration or repair of the Project.
 - c. *Party* or *Parties* refers to the parties listed in Section 16.4.
 - d. *Project* means the building to be erected, constructed, altered or repaired pursuant to this Agreement.
- 17.3 The City and any Party contracting with the City or with any first-tier or lower-tier subcontractor for the construction of the Project agree to participate in good faith in any mediation of a dispute subject to this Section and NCGS 143-128(f1-g), including without limitation the following Parties (if any): architect(s), engineer(s), surveyor(s), construction manager, construction manager at risk, prime contractor(s), surety(ies), subcontractor(s), and supplier(s).
- 17.4 In order to facilitate compliance with NCGS 143-128(f1-g), the Contractor and all other Parties shall include this Section 17 in every agreement to which it (any of them) is a Party for the construction of the Project without variation or exception. Failure to do so will constitute a breach of this Agreement, and the Contractor or other Party failing to include this Section in any agreement required by this Section shall indemnify and hold harmless the remaining Parties from and against any and all claims, including without limitation reasonable attorney fees and other costs of litigation, arising in any manner from such breach. Notwithstanding the foregoing provisions of this Section, it is expressly understood and agreed that the Parties are intended to be and shall be third-party beneficiaries of the provisions of this Section and can enforce the provisions hereof.
- 17.5 The following disputes are not subject to mediation: (i) a dispute seeking a non-monetary recovery; and (ii) a dispute seeking a monetary recovery of \$15,000 or less.
- 17.6 A dispute seeking the extension of any time limit set forth in an agreement to construct the Project shall be subject to mediation pursuant to this Section and NCGS 143-128(f1-g), but only if the damages which would be suffered by the Party seeking the extension would exceed \$15,000 if the disputed extension is denied. To the extent that liquidated damages are set forth in such agreement as the measurement of damages for failure by such Party to meet such time limit, such liquidated damages shall be the exclusive standard for determining the amount of damages associated with such dispute.
- 17.7 For purposes of this Section, a dispute is limited to the recovery of monetary damages from the same transaction or occurrence against a single Party or two or more Parties alleged to be liable jointly, severally or in the alternative. Two or more disputes may not be consolidated or otherwise combined without the consent of all Parties to such disputes.
- 17.8 In addition to such matters as are required by the Rules, a request for mediation shall include the amount of the monetary relief requested.
- Prior to requesting mediation, a Party must form a good faith belief that it is entitled under applicable law to recover the monetary amount to be included in the request from one or more of the remaining Parties. Such belief must be based on a reasonable and prudent investigation into the dispute that is the subject of the request. The request for mediation must be based on such investigation and may not include any amount or the name of any remaining Party, unless supported by such investigation and good faith belief by the Party requesting the mediation.
- 17.10 If a Party breaches any provision of Section 17.9, it shall indemnify and hold harmless all other Parties from any costs, including reasonable attorney fees and other costs of litigation, and damages incurred by such other Parties that arise from such breach.

- 17.11 All expenses incurred by a Party to a dispute in preparing and presenting any claim or defense at the mediation shall be paid by the Party. Such expenses include without limitation preparation and production of witnesses and exhibits and attorney fees. All other expenses of the mediation, including filing fees and required traveling and other expenses of the mediator, shall be borne as follows: one half by the Party requesting the mediation, with the remaining parties paying equal shares of the remaining expenses and costs; provided that, if the City is named as a party to the mediation, the City shall pay at least one-third of the mediation, the mediation expenses and costs divided among the Parties. If more than one Party to a dispute requests a mediation, the mediation expenses and costs to be divided among the Parties shall be borne equally by the Parties to the dispute; provided that, if the City is named as a Party to the mediation, the City shall pay at least one-third of the mediation expenses and costs divided among the Parties.
- 17.12 The mediation shall be held at a location agreeable to the mediator and all of the Parties; provided that, if no agreement can be reached, the mediation will be held at such location in Cabarrus County as the mediator shall determine.
- 17.13 The provisions of this Section are subject to any other provision of this Agreement concerning the submission, documentation and/or proof of any claim or dispute. Such other provisions shall apply in full force and shall be satisfied as a condition precedent to mediation pursuant to this Section.
- 17.14 The Parties understand and agree that mediation in accordance with this Section shall be a condition precedent to institution of any legal or equitable proceeding seeking monetary recovery based on any dispute that is subject to mediation pursuant to this Section.
- Sec. 18. Breach. In the event of a violation of any material term of this Agreement, the non-violating party may terminate the Agreement upon written notice. Such notice shall state the violation with specificity and shall give ten (10) days to cure the violation. The cure period shall be measured as ten (10) days from the date of receipt of notice by the violating party, or, if the date is not known, then thirteen (13) days from the date the notice is placed in the United States Post. If the violation remains uncorrected at the end of the cure period, the Agreement shall be terminated without any further action by the non-violating party. Any remaining disputes shall be subject to the dispute resolution procedure set forth above, if applicable.

[Signature Page to Follow]

IN WITNESS WHEREOF, the City of Concord and the Contractor have caused this Contract to be executed by their respective duly authorized agents or officers.

CITY OF CONCORD:	(Typed or Printed Legal Name of Contractor)
By:City Manager	By:
Date:	Printed Name:
	Title:
ATTEST BY:	Date:
City Clerk	ATTEST:
	BY: Signature of Vice President, Secretary, or other officer
	Printed Name:
APPROVED AS TO FORM:	Title
Attorney for the City of Concord	SEAL
	VAL BY CITY FINANCE OFFICER ited in the manner required by the Local Government Budget and Fiscal
	Signature

EXHIBIT "D"

STATE OF NORTH CAROLINA	AFFIDAVIT						
COUNTY OF CABARRUS	ALTIDAVII						

I,(the individual sign	ning below), being duly authorized by and on behalf of						
(the legal i	name of the entity entering the contract, "Employer")						
after first being duly sworn hereby swears or affirms as follows:	ws:						
Employer understands that <u>E-Verify</u> is the federal E-Verify program operated by the United State							
Department of Homeland Security and other federal agencies	s, or any successor or equivalent program used to verify						
the work authorization of newly hired employees pursuant to	o federal law in accordance with NCGS §64-26.						
2. Employer understands that Employers Must Use E-V	Verify. Each employer (as such term is defined in NCGS						
§ 64-25), after hiring an employee (as such term is defined in	NCGS § 64-25) to work in the United States, shall verify						
the work authorization of the employee through E-Verify in a	accordance with NCGS§64-26(a). Employer attests that						
Employer is in compliance with the requirements of the fede	ral and state laws relevant to E-verify.						
3. <u>Employer</u> is a person, business entity, or other org	anization that transacts business in the State of North						
Carolina. Employer employs 25 or more employees in this St	ate. (mark Yes or No)						
a. YES or b. NO							
4. Employer attests that all subcontractors employ	red by it as part of this contract comply with the						
requirements of E-Verify, and Employer will ensure complia	ance with E-Verify by any subcontractors subsequently						
hired by Employer as part of any contract with the City of Co	ncord.						
5. Employer shall have a continuing duty to inform	n the City of Concord of any changes to this sworn						
information.							
This, 20							
Signature of Affiant Print or Type Name:							
State of North Carolina County of Cabarrus	(F)						
Signed and sworn to (or affirmed) before me, this the	_ (ffix O)						
day of, 20	fficial,						
My Commission Expires:	(Affix Official/Notarial S						

Notary Public

EXHIBIT "E"

TAX FORM(S)

EXHIBIT "F"

CERTIFICATE OF INSURANCE

4824-4465-9749, v. 1

City of Concord Post Office Box 308 Concord, North Carolina 28026-0308



For City Use Only Charge to PO#

Project Name			
Date Notice to Proceed			
Final Completion Date			
Days Remaining in Contract			
Percent Work Complete			
Percent Time Complete			
Percent Payment Complete			
APPLICATION FOR PAYMENT NO.			
PERIOD FROM: TO:			
CERTIFICATE OF THE CONTRACTOR			
	that this periodical estimate is correct and	all work has been porf	ormed and
To the best of my knowledge and belief, I certify materials supplied in full accordance with the ter	ms and condtions of the contract documer	all work has been pen its between the unders	ormed and igned contractor
and the City of Concord.			· g. · · · · · · · · · · · · · · · · · ·
GROSS AMOUNT OF PARTIAL PAYMENT			\$
RETAINAGE AT 5.0000%		\$	
PREVIOUS PAYMENTS		\$	
LIQUIDATION DAMAGES 0.00 DAYS AT \$0.00	PER DAY, \$0.00 this period.	\$	
OTHER DEDUCTIONS \$0.00 this period.		\$	
TOTAL DEDUCTIONS			\$
NET AMOUNT DUE THIS ESTIMATE			\$
Name of Contractor:	Address:		
Hame or contractor.	/ tall ess.		
Signadi	Title	Data	
Signed:	Htte:	Date:	
CERTIFICATE OF CONSTRUCTION ADMINIST			
I certify that I have verified this periodical estima		elief, it is a true and co	rrect statement
of work performed and materials supplied under	the contract.		
Consultant Engineer:		Date:	
Engineering Construction Manager:		Date:	
APPROVED AND PAYMENT RECOMMENDE	D: CITY OF CONCORD		
Signod:	Title	Date:	
Signed:	Hue	Date:	

Engineering's Application for Payment Form

	Project Title: Old Cha	rlotte Rd. WL Re ect No. 2023-042	-	ment									
ITEM	DESCRIPTION	QUANTITY		UNIT	TOTAL	QUANT.	TOTAL	QUANT.	TOTAL	QUANT.	TOTAL	QUANT.	TOTAL
_				PRICE	PRICE	THIS EST.	THIS EST.	PREV. EST.	PREVIOUS	TO DATE	TO DATE	DIFF.	DIFF.
1			LF		\$ -		\$ -		\$ -	0.00	\$ -	0.00	\$0.00
2			LF		\$ -		\$ -		\$ -	0.00	\$ -	0.00	\$0.00
3			LF		\$ -		\$ -		\$ -	0.00	\$ -	0.00	\$0.00
4			LF		\$ -		\$ -		\$ -	0.00	\$ -	0.00	\$0.00
5			LF		\$ -		\$ -		\$ -	0.00	\$ -	0.00	\$0.00
6			LF		\$ -		\$ -		\$ -	0.00	\$ -	0.00	\$0.00
7					\$ -		\$ -		\$ -	0.00	\$ -	0.00	\$0.00
8			EA		\$ -		\$ -		\$ -	0.00	\$ -	0.00	\$0.00
9			LBS		\$ -		\$ -		\$ -	0.00	\$ -	0.00	\$0.00
10			SF		\$ -		\$ -		\$ -	0.00	\$ -	0.00	\$0.00
11			SF		\$ -		\$ -		\$ -	0.00	\$ -	0.00	\$0.00
12			LF		\$ -		\$ -		\$ -	0.00	\$ -	0.00	\$0.00
13													
a			EA		\$ -		\$ -		\$ -	0.00	\$ -	0.00	\$0.00
b			EA		\$ -		\$ -		\$ -	0.00	\$ -	0.00	\$0.00
С			EA		\$ -		\$ -		\$ -	0.00	\$ -	0.00	\$0.00
Add 1			EA				\$ -		\$ -	0.00	\$ -	0.00	\$0.00
Add 2			LS				\$ -		\$ -	0.00	\$ -	0.00	\$0.00
Add 3			LF				\$ -		\$ -	0.00	\$ -	0.00	\$0.00
Add 4			SY				\$ -		\$ -	0.00	\$ -	0.00	\$0.00
Add 5			SY				\$ -		\$ -	0.00	\$ -	0.00	\$0.00
	Base Bid \$				\$ -		\$ -		\$ -		\$ -		\$0.00
	10 % Contingency \$				\$ -								\$ -
	Total Base Bid \$				\$ -								\$0.00

CITY OF CONCORD

CONCORD, NORTH CAROLINA CONTRACT CHANGE ORDER

		Date:					
Project T	itle: Old Charlotte Road WL Replacement	Project #: 20	023-042				
Owner:	City of Concord	Change Order No.					
To:							
	(CONTRACTOR)						
	Account No.						
	Purchase Order No.						
You are hereby requested to make the following changes in this Contract to comply with the provisions of the attached and/or the original Contract Documents.							
Item No.	Description of Changes	Additions	Deductions				
		\$0.00	\$0.00				
Original Co	ntract Amount						
Net Change	es by Previous Change Orders						
Net Change	es this Change Order		\$0.00				
New Cont	ract Amount		\$0.00				
The Contract Time will be by calendar days.							
The Completion Date as of this Change Order is:							
Accepted:	(Contractor)						
Ву:		Date:					
Accepted:	CITY OF CONCORD						
Ву:		Date:					
This instrument has been pre-audited in the manner required by Local Government Budget and Fiscal Control Act.							
Ву:		Date:					
	Finance Director						



Certificate of Infrastructure Completion

Project Name & Number: Old Charlotte Road WL Replacement Project #: 2023-042					
Contractor Name & Address:	Owner Name & Address:				
Miscellaneous Information:					
Inspector:	Signature:				

The following items have been inspected, reviewed and found to be complete in substantial accordance with the approved plans and specifications. The dates of completion are those agreed upon by the City of Concord when all construction Work and testing was completed. These dates DO NOT initiate the start of any Warranty periods of said item(s). Warranty periods shall begin as specified on the CERTIFICATION OF FINAL COMPLETION.

Sanitary Sewer:	Approved:	
	Initial:	Date:
Potable Water:	Approved:	
	Initial:	Date:
Storm Water:	Approved:	
	Initial:	Date:
Asphalt Base Course:	Approved:	
	Initial:	Date:
Asphalt Surface Course:	Approved:	
	Initial:	Date:
Curb & Gutter	Approved:	
	Initial:	Date:
Sidewalks:	Approved:	
	Initial:	Date:
Street Trees:	Approved:	
	Initial:	Date:
Other:	Approved:	
	Initial:	Date:

Engineering

Phone (704) 920-5425 • Fax (704) 786-4521

FIELD ORDER

CITY OF CONCORD ENGINEERING DEPARTMENT

Post Office Box 308 Concord, North Carolina 28026-0308

Project Title: Old Charlotte Road WL Replacement Project No. 2023-042 FIELD ORDER NO _____ CONTRACT _____ DATE ____ LOCATION _____ TO: THIS ORDER AUTHORIZES YOU TO PROCEED WITH THE ALTERATIONS AND/OR ADDITIONS TO THE WORK AS DESCRIBED HEREIN, IN ACCORDANCE WITH THE TERMS AND CONDITIONS OF OUR STANDARD FORM OF CONTRACT. DESCRIPTION OF WORK: _____ QUOTATION RECEIVED AND APPROVED BY THE CITY OF CONCORD. QUOTATION NOT RECEIVED. PLEASE FURNISH QUOTATION IMMEDIATELY TO THE CITY OF CONCORD FOR CHECK AND APPROVAL. TIME AND MATERIAL BASIS. FURNISH TIME AND MATERIAL REPORTS DAILY TO THE CITY OF CONCORD FOR VERIFICATION AND SIGNATURE. OTHER

AUTHORIZED BY:

NORTH CAROLINA SALES TAX REPORT

North Carolina One Call Center, Inc.

North Carolina One Call Center, Inc., a non-profit organization funded by participating utility companies and municipalities in the interest of community and job safety and improved service through damage reduction to the utilities.

A ONE CALL TOLL FREE TELEPHONE NUMBER, **811** or 1-800-632-4949, PROVIDES AN AVENUE TO ALL OF THE PARTICIPATING MEMBERS FROM ANY POINT WITHIN THE STATE OF NORTH CAROLINA.

Anyone proposing to excavate, dig, bore, tunnel, blast or disturb the earth in any manner in which buried utilities may be damaged is requested to call the toll-free number between the hours of 6:00 a.m. and 10:00 p.m., Monday through Friday, forty-eight hours before starting the proposed work.

Within minutes of your telephone call, the participating members will be made aware of your plans and will be given pertinent information that has been provided by you about your planned work. You will be told the names of the participating members from whom you can expect a response - if there are buried facilities in the path of your activity, the route of the utilities will be staked and/or marked at no expense to you. If there are no facilities in the area of the planned work, you will be called or notified by a representative of a participating company accordingly.

Should a non-participating utility operator be serving your area, we recommend that you call them on an individual basis. All utility operators, whether company or municipality, will be provided an opportunity to become a member of North Carolina One Call Center, Inc.

Naturally, knowing the route of utilities, the excavator is expected to exercise caution and to avoid damage as the project progresses.

Damage prevention does not just happen – it is a planned and orderly process through which each of us can participate - YES, WE CAN AND WE WILL DRAMATICALLY REDUCE DAMAGES TO THE UTILITIES IN THE STATE OF NORTH CAROLINA!! THANKS FOR YOUR HELP.

BEFORE YOU DIG

IN THE INTEREST OF COMMUNITY AND JOB SAFETY AND IMPROVED SERVICE

CALL NORTH CAROLINA ONE CALL CENTER, INC. 811 or 1-800-632-4949

North Carolina One Call Center, Inc 2300 West Meadowview Rd., Suite 227 Greensboro, NC 27407 www.nc811.org

SECTION II

GENERAL CONDITIONS

Please reference online at:

 $\frac{https://concordnc.gov/Portals/0/Concord/Departments/Engineering/Documents/Old\%20Site\%20Standards/10\%2001\%2005\%20General\%20Conditions\%20Horizontal.pdf?ver=D9zcv1hzhy5VHaHl1P4Ntg\%3d\%3d$

Dated: 01/08/2010

APPENDIX A

NCDOT ENCROACHMENT AGREEMENT



STATE OF NORTH CAROLINA DEPARTMENT OF TRANSPORTATION

ROY COOPER GOVERNOR J.R. "JOEY" HOPKINS
SECRETARY

Mrs. Jacklyn Beth Deal City of Concord PO Box 308 Concord NC 28026-0308 MAR 287...4

Subject: RW 16.1 Two Party Right of Way Encroachment Contract No. **E101-013-24-00067**

Location: SR-1157(Old Charlotte Rd) & SR-1139 (Rocky River Rd)

Dear Mrs. Deal:

Enclosed is an executed copy of the subject utility encroachment contract that has been reviewed by the appropriate authorities of the Department of Transportation's Division of Highways.

Scope of work to be performed:

The proposed installation consists of an open cut to retire an old existing section of watermain and the installation of 1,455LF of 12" DIP and HDPE waterline by trenching within the NCDOT right of way.

Please contact Marc Morgan at mmorgan@ncdot.gov and/or Darin Bratton at dkbratton@ncdot.gov or by phone at 704-983-4360 before proceeding with this encroachment to schedule a pre-construction meeting before any work begins. Contact must be made a minimum of three (3) business days in advance to schedule the pre-construction meeting. A complete copy of this encroachment must be on site at all times during construction.

This approval is subject to the attached Special Provisions. Please reference the attached vicinity map and Plan Sheet with Typical Details that further illustrate this utility encroachment. This proposal shall conform to the new NCDOT Utilities Accommodations Manual, with strict adherence to NCDOT Standard Roadway Specification Requirements. The new Utilities Manual can be found at https://connect.ncdot.gov/municipalities/Utilities/Pages/UtilitiesManuals.aspx.

Sincerely,

Brett D. Canipe, PE Division Engineer

But D. Carryon

mpm/dkb Attachments

Cc: E-copy on online database

Mailing Address: NC DEPARTMENT OF TRANSPORTATION HIGHWAY DIVISION 10 DISTRICT 01 615 CONCORD ROAD ALBEMARLE, NC 28001 Telephone: (704) 983-4360 Fax: (704) 982-9659 Customer Service: 1-877-368-4968

Location: 615 CONCORD ROAD ALBEMARLE, NC 28001

Website: www.ncdot.gov

Pre-Construction

Contact Offices & Outside Agency issues/contacts/info

- 1. Approval may be rescinded upon failure to follow any of the provisions in this permit and may be considered a violation of the encroachment agreement.
- 2. The Encroaching party or their contractor shall provide the following notices prior to scheduling a preconstruction meeting for any construction activity within the NCDOT Right of Way:
 - a. Three (3) business days advance phone call at telephone (704)983-4360 or email to Marc Morgan, mmorgan@ncdot.gov, or Darin Bratton, dkbratton@ncdot.gov, in the District Engineer's office
 - b. If the construction falls within the limits of an NCDOT managed construction project, five (5) business days advance phone call to the Resident Engineer, Mr. Chris Fine at 704-983-4380 or email to lefine@ncdot.gov.

Failure to provide these notifications prior to beginning construction is subject to the Division Engineer's discretion to cease construction activity for this encroachment. NCDOT reserves the right to cease any construction or maintenance work associated with this installation by the encroaching party until the construction or maintenance meets the satisfaction of the Division Engineer or their representative.

- 3. Prior to beginning work, it is the requirement of the Encroaching Party to contact the appropriate Utility Companies involved and make arrangements to adjust or relocate any utilities that conflict with the proposed work. The contractor must also reach out to local municipalities to obtain any maps they may have of utilities in the area. (ie. City of Concord, Stanly County Utilities etc.)
- 4. It shall be the responsibility of the encroaching party to determine the location of utilities within the encroachment area. NCGS § 87-115 through § 87-130 of the Underground Utility Safety and Damage Prevention Act requires underground utilities to be located by calling 811 prior to construction. The encroaching party shall be responsible for notifying other utility owners and providing protection and safeguards to prevent damage or interruption to existing facilities and maintain access to them.
- 5. The encroaching party shall notify the appropriate municipal office prior to beginning any work within the municipality's limits of jurisdiction.
- 6. This installation is within the Toll NC XXX right of way. The encroaching party shall notify the North Carolina Turnpike Authority (NCTA) at telephone (919) 825-2612 or e-mail neta_tme@nedot.gov at least ten (10) business days prior to beginning construction. The NCTA fiber trunk line shall be located prior to any excavation or boring within the Toll NC XXX right of way. The cost to repair or relocate any signage, cables, signals or associated equipment due to this installation shall be the responsibility of the encroaching party.
- 7. The encroaching party is made aware that the XXXXXX Expressway is a toll facility and as such, toll revenue is required to operate and maintain the facility. If any NCTA owned asset is damaged as a result of the encroaching party's construction, it shall be repaired at no cost to NCTA. Additionally, if the damage results in the failure or hindrance of NCTA to properly collect toll revenue (damaged)

- toll fiber, road closure, safety concern, etc.) the encroaching party will be sought to reimburse NCTA for the lost revenue.
- 8. This installation is within the NCDOT Division XX Interstate Corridor right of way. The encroaching party shall notify the following at least ten (10) business days prior to beginning construction:

 NCDOT Division XX Interstate Maintenance: Name, email@ncdot.gov or by phone at XXX-XXXX.
- 9. This installation is within the Mobility Partners (NCDOT Contractor) Managed I-77 Toll Corridor right of way. The encroaching party shall notify the following at least ten (10) business days prior to beginning construction:
 - a. Mobility Partners: David Hannon, <u>dhannon@i77partners.com</u> or by phone at 980-337-2396 AND documentcontrol@i77partners.com.
 - b. NCDOT Division 10 Interstate Maintenance: Michael Mariano, mamariano@ncdot.gov or by phone at 980-262-6260.
 - e. The North Carolina Turnpike Authority (NCTA) at telephone (919) 825-2612 or e-mail neta-tmc@nedot.gov.

The NCTA fiber trunk line shall be located prior to any excavation or boring within the Toll I-77 right of way. The cost to repair or relocate any structure, signage, cables, signals or associated equipment due to this installation shall be the responsibility of the encroaching party.

- 10. If any work is within 1000 feet of a signalized intersection, the encroaching parties shall contact NC811 for a locate before any work can begin. Cost to replace or repair NCDOT signs, signals, pavement markings or associated equipment and facilities shall be the responsibility of the encroaching party.
- 11. This agreement does not authorize installations within nor encroachment onto railroad rights of way. Permits for installations within railroad right of way must be obtained from the railroad and are the responsibility of the encroaching party.
- 12. At the option of the District Engineer, a preconstruction meeting including representatives of NCDOT, the encroaching party, contractors and municipality, if applicable, shall be required. A pre-construction conference held between a municipality (or other facility owner) and a contractor without the presence of NCDOT personnel with subsequent construction commencing may be subject to NCDOT personnel ceasing any work on NCDOT right-of-way related to this encroachment until such meeting is held. Contact the District office to schedule.
- 13. At the discretion of the District Engineer, a NOTIFICATION FOR UTILITY / NON-UTILITY ENCROACHMENT WITHIN NCDOT R/W form (See corresponding attachment) with the scheduled pre-construction meeting and associated construction schedule details must be completed and submitted to the District Engineer's office a minimum of one week prior to construction.
- 14. At the discretion of the District Engineer, the encroaching party (not the utility contractor) shall make arrangements to have a qualified inspector, under the supervision of a Professional Engineer registered in North Carolina, on site at all times during construction at no cost to the NCDOT. The registered Professional Engineer shall be required to submit a signed and PE sealed certification that the utility was installed in accordance with the encroachment agreement.

Legal & Right-of-Way Issues

- 15. This approval and associated plans and supporting documents shall not be interpreted to allow any design change or change in the intent of the design by the Owner, Design Engineer, or any of their representatives. Any revisions or changes to these approved plans or intent for construction must be obtained in writing from the Division Engineer's office or their representative prior to construction or during construction if an issue arises during construction to warrant changes.
- 16. NCDOT does not guarantee the right of way on this road, nor will it be responsible for any claim for damages brought about by any property owner by reason of this installation. It is the responsibility of the encroaching party to verify the right of way.
- 17. Encroaching party shall be responsible for obtaining all necessary permanent and/or temporary construction, drainage, utility and/or sight distance easements.
- 18. All Right of Way and easements necessary for construction and maintenance shall be dedicated to NCDOT with proof of dedication furnished to the District Engineer prior to beginning work.
- 19. No commercial advertising shall be allowed within NCDOT Right of Way.
- 20. The encroaching party shall obtain proper approval from all affected pole owners prior to attachment to any pole.
- 21. The installation within the Control of Access fence shall not adversely affect the design, construction, maintenance, stability, traffic safety or operation of the controlled access highway, and the utility must be serviced without access from the through-traffic roadways or ramps.

Bonds

- 22. A Performance and Indemnity Bond in the amount of \$x,xxx.xx shall be posted with the District Engineer's Office by the Party of the Second Part prior to beginning any work within the NCDOT Right of Way. The bond shall be held for a minimum of one year after a satisfactory final inspection of the installation by NCDOT. The bond may be held for a period longer than one year after completion if, in the opinion of NCDOT, the size or complexity of the installation warrants a longer period.
- 23. The release of the bond is subject to a final inspection by NCDOT. Contact the District office to schedule a Final Inspection and to request release of the bond.

Work Zone Traffic

24. Traffic control shall be coordinated with the District Engineer's representative/inspector prior to construction.

25. WORK ZONE TRAFFIC CONTROL QUALIFICATIONS AND TRAINING PROGRAM

All personnel performing any activity inside the highway right of way are required to be familiar with the NCDOT Maintenance / Utility Traffic Control Guidelines (MUTCG). No specific training course or test is required for qualification in the Maintenance / Utility Traffic Control Guidelines (MUTCG).

All flagging, spotting, or operating Automated Flagger Assist Devices (AFAD) inside the highway right of way requires qualified and trained Work Zone Flaggers. Training for this certification is provided by NCDOT approved training resources and by private entities that have been pre-approved to train themselves.

All personnel involved with the installation of Work Zone Traffic Control devices inside the highway right of way are required to be qualified and trained Work Zone Installers. Training for this certification is provided by NCDOT approved training resources and by private entities that have been pre-approved to train themselves.

All personnel in charge of overseeing work zone Temporary Traffic Control operations and installations inside the highway right of way are required to be qualified and trained Work Zone Supervisors. Training for this certification is provided by NCDOT approved training resources and by private entities that have been pre-approved to train themselves.

For questions and/or additional information regarding this training program please refer to https://connect.ncdot.gov/projects/WZTC/Pages/Training.aspx or call the NCDOT Work Zone Traffic Control Section (919) 814-5000.

- 26. The party of the second part shall employ traffic control measures that are in accordance with the prevailing federal, state, local, and NCDOT policies, standards, and procedures. These policies, standards, and procedures include, but are not limited to the following:
 - a. Manual on Uniform Traffic Control Devices (MUTCD) North Carolina has adopted the MUTCD to provide basic principles and guidelines for traffic control device design, application, installation, and maintenance. North Carolina uses the MUTCD as a minimum requirement where higher supplemental standards specific to North Carolina are not established. Use fundamental principles and best practices of MUTCD (Part 6, Temporary Traffic Control).
 - b. NCDOT Maintenance / Utility Traffic Control Guidelines This document enhances the fundamental principles and best practices established in MUTCD Part 6, Temporary Traffic Control, incorporating NCDOT-specific standards and details. It also covers important safety knowledge for a wide range of work zone job responsibilities.
- 27. If the Traffic Control Supervisor determines that portable concrete barrier (PCB) is required to shield a hazard within the clear zone, then PCB shall be designed and sealed by a licensed North Carolina Professional Engineer. PCB plans and design calculations shall be submitted to the District Engineer for review and approval prior to installation.
- 28. Ingress and egress shall be maintained to all businesses and dwellings affected by the project. Special attention shall be paid to police, EMS and fire stations, fire hydrants, secondary schools, and hospitals.
- 29. Traffic shall be maintained at all times. All lanes of traffic are to be open during the hours of 7:00 A.M. to 9:00 A.M. and from 4:00 P.M. to 6:00 P.M. Monday through Friday, during any time of inclement weather, or as directed by the District Engineer. Any violation of these hours will result in ceasing any further construction by the Encroaching Party or their contractor.
- 30. Nighttime and weekend operations will NOT be allowed unless written approval is received from the District Engineer. If nighttime or weekend work is allowed or required, all signs must be retroreflective, and a work zone lighting plan must be submitted for approval prior to construction.
- 31. Two-way traffic shall be maintained at all times unless designated by the District Engineer. Traffic shall not be rerouted or detoured without the prior written approval from the District Engineer. No utility work will be allowed on state holidays from 7:00 PM the night before through 9:00 AM the day prior to, following or during local events without prior approval from the District Engineer. If the construction is within 1000 feet of a school location or on a designated bus route, the construction shall be coordinated with the school start and end times to avoid traffic delays.

- 32. Work requiring lane or shoulder closures shall not be performed on both sides of the road simultaneously within the same area.
- 33. Any work requiring equipment or personnel within 5 feet of the edge of any travel lane of an undivided facility and within 10 feet of the edge of any travel lane of a divided facility shall require a lane closure with appropriate tapers per current NCDOT Roadway Standard Drawings or MANUAL ON UNIFORM TRAFFIC CONTROL DEVICES.
- 34. At the discretion of the District Engineer, a traffic control plan shall be developed and submitted under the seal and signature of a Licensed North Carolina Professional Engineer prior to construction. The plan shall be specific to the site and adequately detailed. Issues such as the close proximity to intersections shall be addressed.
- 35. Temporary and final pavement markings are the responsibility of the encroaching party. Final pavement markings and sign plans shall be submitted with the encroachment request to the Division Traffic Engineer prior to construction. Final pavement markings shall be thermoplastic unless otherwise directed by the Division Traffic Engineer or District Engineer.
- 36. Any pavement markings that are damaged or obliterated shall be restored by the encroaching party at no expense to NCDOT.
- 37. Sidewalk closures shall be installed as necessary. Pedestrian traffic shall be detoured around these closures and shall be signed appropriately and in accordance with The American with Disabilities Act Accessibility Guidelines. The encroaching party must adhere to the guidelines for accommodating pedestrians in encroachment work zones as described in the NCDOT Pedestrian Work Zone Accommodations Training found at https://www.youtube.com/watch?v=AOuYa5IW3dg&feature=youtu.be

Roadside Environmental

- 38. The encroaching party shall comply with all applicable Federal, State and local environmental regulations and shall obtain all necessary Federal, State and local environmental permits, including but not limited to, those related to sediment control, stormwater, wetland, streams, endangered species and historical sites. Additional information can be obtained by contacting the NCDOT Roadside Environmental Engineer regarding the North Carolina Natural Heritage Program or the United States Fish and Wildlife Services. Contact the Division Roadside Environmental Engineer's Office at 704-244-8260.
- 39. When surface area in excess of one acre will be disturbed, the Encroacher shall submit a Sediment and Erosion Control Plan which has been approved by the appropriate regulatory agency or authority prior to beginning any work on the Right of Way. Failure to provide this information shall be grounds for suspension of operations. Proper temporary and permanent measures shall be used to control erosion and sedimentation in accordance with the approved sediment and erosion control plan.
- 40. The Verification of Compliance with Environmental Regulations (VCER-1) form is required for all non-utility encroachment agreements or any utility encroachments when land disturbance within NCDOT right of way exceeds 1 acre. The VCER-1 form must be PE sealed by a NC registered professional engineer who has verified that all appropriate environmental permits (if applicable) have been obtained and all applicable environmental regulations have been followed.
- 41. All erosion control devices and measures shall be constructed, installed, maintained, and removed by the Encroacher in accordance with all applicable Federal, State, and Local laws, regulations,

ordinances, and policies. Permanent vegetation shall be established on all disturbed areas in accordance with the recommendations of the Division Roadside Environmental Engineer. All areas disturbed (shoulders, ditches, removed accesses, etc.) shall be graded and seeded in accordance with the latest *NCDOT Standards Specifications for Roads and Structures* and within 15 calendar days with an approved NCDOT seed mixture (all lawn type areas shall be maintained and reseeded as such). Seeding rates per acre shall be applied according to the Division Roadside Environmental Engineer. Any plant or vegetation in the NCDOT planted sites that is destroyed or damaged as a result of this encroachment shall be replaced with plants of like kind or similar shape.

- 42. No trees within NCDOT shall be cut without authorization from the Division Roadside Environmental Engineer. An inventory of trees measuring greater than 4 caliper inches (measured 6" above the ground) is required when trees within C/A right of way will be impacted by the encroachment installation. Mitigation is required and will be determined by the Division Roadside Environmental Engineer's Office.
- 43. Prior to installation, the Encroaching Party shall contact the District Engineer to discuss any environmental issues associated with the installation to address concerns related to the root system of trees impacted by boring or non-utility construction of sidewalk, roadway widening, etc.
- 44. The applicant is responsible for identifying project impacts to waters of the United States (wetlands, intermittent streams, perennial streams and ponds) located within the NCDOT right-of-way. The discharge of dredged or fill material into waters of the United States requires authorization from the United States Army Corps of Engineers (USACE) and certification from the North Carolina Division of Water Quality (NCDWQ). The applicant is required to obtain pertinent permits or certification from these regulatory agencies if construction of the project impacts waters of the United States within the NCDOT right-of-way. The applicant is responsible for complying with any river or stream Riparian Buffer Rule as regulated by the NCDWQ. The Rule regulates activity within a 50-foot buffer along perennial streams, intermittent streams and ponds. Additional information can be obtained by contacting the NCDWQ or the USACE.
- 45. The contractor shall not begin the construction until after the traffic control and erosion control devices have been installed to the satisfaction of the Division Engineer or their agent.
- 46. The contractor shall perform all monitoring and record keeping and any required maintenance of erosion and sediment control measures to maintain compliance with stormwater regulations.

STIP (or Division Managed) Projects

47. State Transportation Improvement Project (STIP) U-5806 is currently under construction. Any encroachment determined to be in conflict with the construction of this NCDOT project shall be removed and/or relocated at the encroaching party's expense. Contractor must coordinate with NCDOT inspector during construction to ensure there is no conflict.

Construction

General

- 48. An executed copy of the encroachment agreement, provisions and approved plans shall be present at the construction site at all times. If safety or traffic conditions warrant such an action, NCDOT reserves the right to further limit, restrict or suspend operations within the right of way.
- 49. The Encroaching Party and/or their Contractor shall comply with all OSHA requirements. If OSHA visits the work area associated with this encroachment, the District Office shall be notified by the encroaching party immediately if any violations are cited.
- 50. Any REVISIONS marked in RED on the attached non-PE sealed plans shall be incorporated into and made part of the approved encroachment agreement.
- 51. All disturbed areas are to be fully restored to current NCDOT minimum roadway standards or as directed by the Division Engineer or their representative. Disturbed areas within NCDOT Right-of-Way include, but not limited to, any excavation areas, pavement removal, drainage or other features.
- 52. The encroaching party shall notify the Division Engineer or their representative immediately in the event any drainage structure is blocked, disturbed or damaged. All drainage structures disturbed, damaged or blocked shall be restored to its original condition as directed by the Division Engineer or their representative.
- 53. A minimum of 5 feet clearance is required for utility installations beneath or near drainage pipes, headwalls, and a minimum of two-foot clearance below the flowline of streams. If directional drilling, a minimum ten-foot clearance distance is required from drainage structures and a minimum of 5 feet below flowline of streams.
- 54. At points where the utility is placed under existing storm drainage, the trench will be backfilled with excavatable flowable fill up to the outside diameter of the existing pipe.
- 55. Unless specified otherwise, during non-working hours, equipment shall be located away from the job site or parked as close to the right of way line as possible and be properly barricaded in order not to have any equipment obstruction within the Clear Zone. Also, during non-working hours, no parking or material storage shall be allowed along the shoulders of any state-maintained roadway.
- 56. No access to the job site, parking or material storage shall be allowed along or from the **Control of Access Roadway.**
- 57. Guardrail removed or damaged during construction shall be replaced or repaired to its original condition, meeting current NCDOT standards or as directed by the Division Engineer or their representative.
- 58. The resetting of the Control of Access fence shall be in accordance with the applicable NCDOT standard and as directed by the Division Engineer or their representative.
- 59. Right of Way monuments disturbed during construction shall be referenced by a registered Land Surveyor and reset after construction.

- 60. All Traffic signs moved during construction shall be reinstalled as soon as possible to the satisfaction of the Division Engineer or their representative.
- 61. Any utility markers, cabinets, pedestals, meter bases and services for meter reading required shall be as close to the Right of Way line as possible. If it is not feasible to install at or near Right of Way line, then written approval shall be obtained from NCDOT prior to installation.
- 62. Detection tape, where required by NCGS § 87-115 through § 87-130 of the Underground Utility Safety and Damage Prevention Act, shall be buried in the trench approximately 1 foot above the installed facility. Where conduit is installed in the right of way and is not of ferrous material, locating tape or detection wire shall be installed with the conduit.
- 63. All driveways disturbed during construction shall be returned to a state comparable with the condition of the driveways prior to construction.
- 64. Conformance with driveway permit review should be required in conjunction with this encroachment agreement. In the event there is a conflict between the driveway permit and the encroachment agreement, the District Engineer should resolve the conflict and notify the parties involved.
- 65. If the approved method of construction is unsuccessful and other means are required, prior approval must be obtained through the District Engineer before construction may continue.
- 66. The encroaching party and their construction contractor must sign and submit the NCDOT Workforce Safety Plan for Encroachment Activities: COVID-19 form to the District Engineer prior to construction.
- 67. The attached Duke Energy response to the NCDOT *COVID-19 Workforce Safety Plan* shall be applied for all employees on the job site unless otherwise directed by the District Engineer.

Engineering

- 68. All traffic control, asphalt mixes, structures, construction, workmanship and construction methods, and materials shall be in compliance with the most-recent versions of the following resources: *ASTM Standards*, *Manual on Uniform Traffic Control Devices, NCDOT Utilities Accommodations Manual, NCDOT Standard Specifications for Roads and Structures, NCDOT Roadway Standard Drawings,* NCDOT *Asphalt Quality Management System* manual, and the approved plans.
- 69. Prior approval for any blasting must be obtained from the Division Engineer or their representative.
- 70. Regulator stations, risers, metering stations, cathodic test stations, and anode beds are not permitted within NCDOT right of way. Header wires are permitted.
- 71. Non-Utility Communication and Data Transmission installations (ground mounted type or Small Cell pole-mounted type) must adhere to guidelines in the Utilities Accommodations Manual and, when located within municipal jurisdictions, are subject to review and approval by municipal ordinances and any additional municipal approval for proximity to historic districts and landmarks. All wiring and related telecommunications work shall conform to the latest regulations by the Federal Communications Commission.

72. All wiring and related electrical work shall conform to the latest edition of the National Electrical Safety Code.

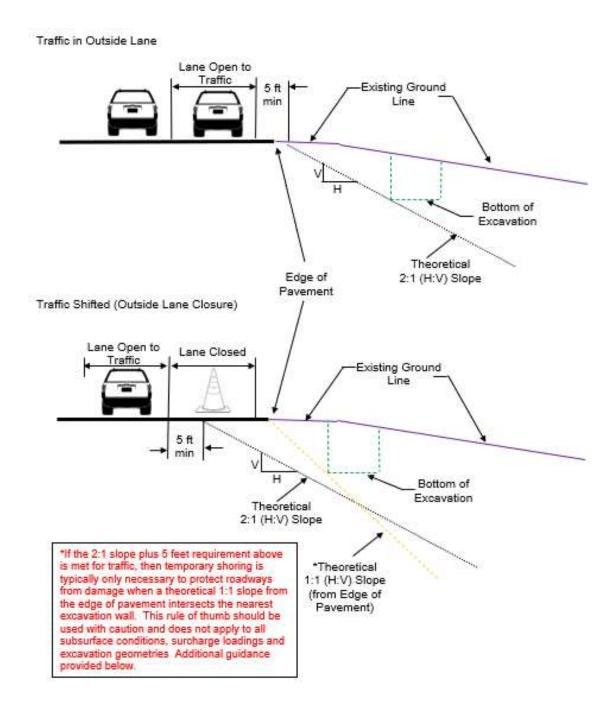
Location within R/W

- 73. All utility access points, such as manholes, vaults, handholes, splice boxes and junction boxes shall be located as close to the right of way line as possible and shall not be placed in the ditch line, side slopes of the ditches or in the pavement. All manholes, handholes, splice boxes, junction boxes and vaults and covers shall be flush with the ground when located within the vehicle clear zone. Slack loops for telecommunications in industry standard housing units shall be buried a minimum of 18 inches when buried or meet minimum NCDOT vertical and horizontal clearances when installed aerially.
- 74. Fire Hydrants shall be of the breakaway type. Hydrants shall be placed near the right of way line. In curb and gutter sections with written approval from the District, the hydrants may be placed at 6' behind the back of the curb or minimum 2' back of sidewalk.
- 75. Luminaire and/or utility poles and guy wires shall be set as close to the Right of Way line as practical and outside the Clear Zone in accordance with the latest version of the AASHTO Roadside Design Guide (See corresponding attachment) or made breakaway in accordance with the requirements of NCHRP Report 350. Any relocation of the utility poles from the original design due to Clear Zone requirements shall require a re-submittal for the utility design.
- 76. Luminaire and/or utility poles shall be set a minimum of 5'-6" behind face of any guardrail or otherwise sufficiently protected. However, standard placement may be reduced to 3'-6" behind face of guardrail when posts are spaced 3'-1 ½", or where speed limit is less than 55 MPH.
- 77. Hot box (aka ASSE 1060) or Safe-T-Cover type enclosures covering utility main pipe joints, backflow preventers, valves, vent pipes, cross connections, pumps, grinders, irrigation assemblies, transformers, generators, and other similar large appurtenances shall be located outside sight distance triangles and off of the NCDOT Right-of-Way.
- 78. Sprinkler heads shall be located a minimum of 10 feet from the edge of pavement, edge of shoulder, or back of curb whichever is greater and shall be directed so that water does not spray or drain on the roadway surface, sidewalk, or passing vehicles at any time. Upon completion of the installation and prior to activation of the system, the Encroacher shall contact the District Engineer to schedule a test of the system to verify the spray pattern. Sprinkler systems shall not be operated during periods of high wind or freezing weather, or to the extent that the subgrade adjacent to the pavement structure becomes saturated. NCDOT reserves the right to require immediate termination and removal of any sprinkler system which in its judgement and opinion adversely affects safety, maintenance, or operation of the roadway.

Excavation

- 79. Excavation material shall not be placed on pavement.
- 80. It is the responsibility of the encroaching party or their contractor to prevent any mud/dirt from tracking onto the roadway. Any dirt which may collect on the roadway pavement from equipment and/or truck traffic on site shall be immediately removed to avoid any unsafe traffic conditions.

81. The utility shall be installed within 5 feet of the right of way line and outside the 5-foot minimum from travel lane plus theoretical 2:1 slope from the edge of pavement to the bottom of the nearest excavation wall for temporary shoring. Temporary shoring is required when a theoretical 2:1 slope from the bottom of excavation will intersect the existing ground line less than 5 feet from the outside edge of an open travel lane as shown in the figure below or when a theoretical 2:1 slope from the bottom of excavation will intersect any existing structure, support, utility, property, etc. to be protected.



If the 2:1 slope plus 5 feet requirement above is met for traffic, then temporary shoring is typically only necessary to protect roadways from damage when a theoretical 1:1 slope from the edge of pavement intersects the nearest excavation wall. This rule of thumb should be used with caution and does not apply to all subsurface conditions, surcharge loadings and excavation geometries. Situations where this 1:1 slope is not recommended include groundwater depth is above bottom of excavation or excavation is deeper than 10 feet or in Temporary shoring may be avoided by locating trenches, bore pits, and other excavations far enough away from the open travel lane, edge of pavement and any existing structure, support, utility, property, etc. to be protected.

Temporary shoring shall be designed and constructed in accordance with current NCDOT Standard Temporary Shoring provisions (refer to

https://connect.ncdot.gov/resources/Specifications/Pages/2018-Specifications-and-Special-Provisions.aspx and see SP11 R002

- a. Temporary excavation shoring, such as sheet piling, shall be installed. The design of the shoring shall include the effects of traffic loads. The shoring system shall be designed and sealed by a licensed North Carolina Professional Engineer. Shoring plans and design calculations shall be submitted to the Division Engineer for review and approval prior to construction. (See NCDOT *Utilities Accommodations Manual* for more information on requirements for shoring plans, design calculations, and subsurface investigation report.) Trench boxes shall not be accepted as temporary shoring and will not be approved for use in instances where shoring is required to protect the highway, drainage structure, and/or supporting pavement or structure foundation.
- b. All trench excavation inside the limits of the theoretical two-to-one slope plus 5 feet requirement, as defined by the policy, shall be completely backfilled and compacted at the end of each construction day. No portion of the trench shall be left open overnight. Any excavation that is not backfilled by the end of the workday must address any safety and traveling public concerns including accommodations for bicycles, pedestrians and persons with disabilities.
- c. The trench backfill material shall meet the Statewide Borrow Criteria. The trench shall be backfilled in accordance with Section 300-7 of the latest *NCDOT Standard Specifications for Roads and Structures*, which basically requires the backfill material to be placed in layers not to exceed 6 inches loose and compacted to at least 95% of the density obtained by compacting a sample in accordance with AASHTO T99 as modified by DOT.
- d. At the discretion of the Division Engineer, a qualified NCDOT inspector shall be on the site at all times during construction. The encroaching party shall reimburse NCDOT for the cost of providing the inspector. If NCDOT cannot supply an inspector, the encroaching party (not the utility contractor) should make arrangements to have a qualified inspector, under the supervision of a licensed North Carolina Professional Engineer, on the site at all times. The Professional Registered Engineer shall certify that the utility was installed in accordance with the encroachment agreement and that the backfill material meets the Statewide Borrow Criteria.
- e. The length of parallel excavation shall be limited to the length necessary to install and backfill one joint of pipe at a time, not to exceed twenty-five (25) feet.
- 82. All material to a depth of 8 inches below the finished surface of the subgrade shall be compacted to a density equal to at least 100% of that obtained by compacting a sample of the material in accordance with AASHTO T99 as modified by the Department. The subgrade shall be compacted at a moisture content which is approximately that required to produce the maximum density indicated by the above test method. The contractor shall dry or add moisture to the subgrade when required to provide a uniformly compacted and acceptable subgrade. The option to backfill any trenches with dirt or either #57 stone or #78 stone with consolidation with a plate tamp and without a conventional density test may be pursued with the written consent of the District Engineer. If this option is exercised, then roadway ABC stone and asphalt repair as required will also be specified by the District Engineer.

Directional bore

- 83. Boring equipment will be provided of a type and size to facilitate boring in the local geologic conditions and shall be able to facilitate the encroachment work.
- 84. When Horizontal Directional Drilling (HDD) is used, the following stipulations apply:
 - a. Use drilling fluids as appropriate for the type soils but use of water alone is prohibited. Pump drilling fluids only while drilling or reaming. Directional boring using jetting with a Bentonite (or equivalent material) slurry is recommended. Monitor flow rates to match the amount leaving the bore hole and do not increase pressure or flow to free stuck drill heads, reamers or piping. Open cutting to retrieve stuck drill heads is not allowed without prior permission from the District Engineer.
 - b. The minimum depth shall adhere to the table below for transverse (under non-controlled access, partial controlled access, or limited controlled access roadway) installations and refers to maximum diameter of hole drilled and not the dimension of the carrier or encasement pipe.

<u>Diameter of Drilled Hole</u> (Backream)	Minimum Depth of Cover		
2" to 6"	5 feet		
>6" to 15"	12 times hole diameter (e.g. 6-inch hole means 6 feet minimum depth)		
>15" to 36"	15 feet or greater		

- c. Under fully controlled access roadway installations, the minimum depth for transverse crossings shall be 15 feet under any pavement (ramps or thru lanes)
- d. An overbore (backream diameter) shall not be more than 1.5 times the outside diameter of the pipe or encasement under any highway for pipes 12 inches in diameter or less. For pipes with outer diameter larger than 12 inches, the overbore may be no larger than outer diameter of pipe plus 6 inches. An overbore exceeding 1.5 times greater than the outside diameter of the pipe or encasement may be considered if the encroachment agreement includes a statement signed and sealed by a licensed North Carolina Professional Engineer indicating that an overbore in excess of 1.5 times the outside diameter of the pipe or encasement will appropriately arch and no damage will be done to the pavement or sub-grade.
- e. Directional boring is allowed beneath embankment material in naturally occurring soil.
- f. Any parallel installation utilizing the directional boring method shall be made at a minimum depth of five (5') feet (cover) below the ground surface and outside the theoretical 1:1 slope from the existing edge of pavement except where the parallel installation crosses a paved roadway.
- g. All directional bores shall maintain ten (10) feet minimum (clear) distance from the nearest part of any structure, including but not limited to bridges, footings, pipe culverts or box culverts. Directional bores are not allowed beneath bridge footings, culvert wingwall footings, slope protection or retaining walls.
- h. The tip of the drill string shall have a cutter head.
- i. Detection wire shall be installed with non-ferrous material.
- j. HDPE pipe installed by directional boring shall not be connected to existing pipe or fittings for one (1) week from the time of installation to allow tensional stresses to relax.

Aerial clearances

- 85. Vertical clearance of overhead power and communication lines shall meet the National Electrical Safety Code requirements except the minimum vertical clearance shall be 18' for crossings over NCDOT roadways (24' over Fully Controlled Access roadways) and 16' for parallel installations.
- 86. In relation to the bridge, the utility line shall be located with minimum clearances as indicated on the attachment for NCDOT Required Clearances for Aerial Installations by Encroachment Near Bridge Structures.

Pavement Detail and Repair

- 87. The paving of this roadway shall be in accordance with the latest version of NCDOT Standard Specifications, Sections 610, 1012 and 1020. The Contractor shall follow all procedures of the Quality Management System (QMS) for asphalt pavement Maintenance Version (see https://connect.ncdot.gov/resources/Materials/MaterialsResources/2018%20QMS%20Asphalt%20Manual.pdf). The Contractor must adhere to all testing requirements and quality control requirements specified. The Contractor shall contact the NCDOT Division QA Supervisor prior to producing plant mix and make the Supervisor aware that the mix is being produced for a future NCDOT road. Contact the District Engineer to determine the NCDOT Division QA Supervisor. Only NCDOT approved mix designs will be acceptable. A Quality Control Plan shall be submitted (as Directed by the District Engineer) to the District Engineer's Office prior to asphalt production utilizing form QMS-MV1. Failing mixes and/or densities are subject to penalties including monetary payments or removal and replacement. To minimize traffic queuing in construction areas, the possibility of traffic detours may be considered when working on high traffic routes even if traffic control is used. The District Engineer may require traffic detours.
- 88. When paving beyond utility installation is involved, a Roadway certification report sealed by a Professional Engineer shall be submitted to the District Engineer's office indicating the following:
 - Pavement thickness by type
 - Pavement density, core and/or test locations
 - Base thickness
 - Base density
 - Subgrade density

Test frequency and method shall be in conformance with the NCDOT *Materials and Tests Manual*. Test must be performed by a Certified Technician including name and Certification number on report.

89. "Potholing" pavement cores to expose existing utilities shall be made with an 18" diameter keyhole pavement core. Pavement core locations shall not be placed in the wheel path whenever possible. Vacuum excavation shall be utilized to expose underground utilities. Pavement cores shall be repaired within the same working day. The pavement core shall be retained and reused to fill the core hole.

The excavation shall be backfilled and compacted with select material to the bottom of the existing pavement structure or as indicated by the District Engineer. The retained core shall be placed in the hole and secured with a waterproof, mechanical joint. If the pavement core is damaged and cannot be re-used, the core may be replaced with the surface mix, S9.5C. The asphalt patch shall match the thickness of the existing asphalt or four inches, whichever is greater. All materials must be listed on the NCDOT Approved Products List (APL) found at: https://apps.ncdot.gov/vendor/approvedproducts/.

- 90. The minimum pavement design for pavement repair shall be according to NCDOT Standard Drawing 654.01
 - (https://connect.ncdot.gov/resources/Specifications/2018StandardRdwyDrawings/Division%2006%2 0Asphalt%20Bases%20and%20Pavements.pdf) and shall include a mechanical overlay extent to be a minimum of 25 feet each side of the pavement repair area OR as directed by the District Engineer.
- 91. Pavement cuts shall be repaired the same day the cuts are made unless an asphalt patch cannot be accomplished the same day due to material availability or time restrictions. When the asphalt patch is not feasible, the following apply:
 - a. The pavement cut shall be filled to the surface with ABC stone or Flowable Fill per NCDOT's Standards and Specifications.
 - b. Once the cut is filled, a minimum ³/₄-inch steel plate shall be placed and pinned to prevent moving. Plates shall be designed large enough to span a minimum of 1-foot on all sides on the pavement cut.
 - c. When flowable fill is used, it shall cure for 72 hours prior to any asphalt material placement. Flowable fill bleed water shall not be present during paving operations. Paving shall not cause damage (shoving, distortion, pumping, etc.) to the flowable fill.
 - d. Install and leave "BUMP" signs according to MUTCD until the steel plate has been removed. Once the flowable fill has cured, remove the steel plate, and mill/fill according to the directions of the District Engineer.
 - e. All pavement cuts must be sealed with NCDOT approved sealant to prevent future pavement separation or cracking.
- 92. Any pavement damaged because of settlement of the pavement or damaged by equipment used to perform encroachment work, shall be re-surfaced to the satisfaction of the District Engineer. This may include the removal of pavement and a 50' mechanical overlay. All pavement work and pavement markings (temporary and final) are the responsibility of the Encroaching Party.

Post Construction

Close out/Inspection

- 93. The Encroaching party shall notify the District Engineer's office within 2 business days after construction is complete. The District Engineer may perform a construction inspection. Any deficiencies may be noted and reported to the encroaching party to make immediate repairs or resolve any issues to restore the right-of-way to a similar condition prior to construction, including pavement, signage, traffic signals, pavement markings, drainage, structures/pipes, or other highway design features.
- 94. At the discretion of the District Engineer, a final inspection report may be provided to the encroaching party upon satisfactory completion of the work.
- 95. A written acknowledgement of the completed work by the District Engineer's office begins the oneyear warranty period associated with the performance bond.

- 96. If the actual construction differs from the approved plans associated with this encroachment, a copy of "as-built" plans shall be submitted to the District Engineer's office in a PDF format and in a current ESRI GIS format within 4 weeks of construction.
- 97. The encroaching party shall provide the North Carolina Turnpike Authority (NCTA) with an electronic copy of coordinate correct as-built plans within two weeks of installation completion. Failure to provide the as-built plans may jeopardize future approvals within NCTA right of way.
- 98. A copy (in PDF format) of the completed ground water analysis shall be given to the District Engineer, including detailed drawings of the "as-built" wells showing location, depth and water level in well.

ATTACHMENT FORM

NOTIFICATION FOR UTILITY / NON-UTILITY ENCROACHMENT WITHIN NCDOT R/W

Instructions for use:

This form must be completed in its entirety and submitted <u>directly to the designated personnel in the District Engineer's office via email, fax or hand delivery a minimum of one week prior to construction for the encroachment.</u> If the designated NCDOT personnel names are unknown by the person completing this form, please contact the District Engineer's office to determine that contact info.

Date:	Submitted by Name:
To: District Po District Po District Fo	ersonnel Name:ersonnel Email:ersonnel Email:
	s to inform you that we (encroaching party or their contractor) will begin constructiving project in a minimum of one week.
Encroachment nur (assigned by NCD	nber OOT) for the project:
Construction start	date:
Approximate endi	ng date:
	nspector a minimum of 72 hrs. in advance to set-up Preconstruction meeting in the
District Engineer'	s office or other location as directed by the District Engineer
	s office or other location as directed by the District Engineer eeting date & time:
Preconstruction m	eeting date & time:eeting address:
Preconstruction m	eeting date & time: eeting address:
Preconstruction m Preconstruction m Type of project: [Examples: power	eeting date & time: eeting address: c, telecommunication, water, sewer, gas, petroleum, other (describe)]
Preconstruction m Preconstruction m Type of project: [Examples: power	eeting date & time: eeting address:
Preconstruction many Preconstr	eeting date & time: eeting address: t, telecommunication, water, sewer, gas, petroleum, other (describe)] r this project: any Name: NCDOT Utility Inspector Name:
Preconstruction m Preconstruction m Type of project: [Examples: power Contact Info for Contractor Compa	eeting date & time: eeting address: t, telecommunication, water, sewer, gas, petroleum, other (describe)] r this project: any Name: NCDOT Utility Inspector Name: NCDOT Utility Inspector Phone:
Preconstruction management of project:	eeting date & time: eeting address: try, telecommunication, water, sewer, gas, petroleum, other (describe)] try, this project: any Name: NCDOT Utility Inspector Name: NCDOT Utility Inspector Phone: NCDOT Utility Inspector Email: NCDOT Utility Project Manager Name:
Preconstruction m	eeting date & time: eeting address: try, telecommunication, water, sewer, gas, petroleum, other (describe)] try, this project: any Name: NCDOT Utility Inspector Name: NCDOT Utility Inspector Phone: NCDOT Utility Inspector Email: NCDOT Utility Project Manager Name:

NCDOT Hold Harmless Declaration for Private Facility FORM

Private Facility Encroachment Hold Harmless Declaration

Encroachment Agreement Second Party:	Encroachment Number:			
	County:			
save harmless the North Carolina Department overburdening of right of way easements careful and the same of the sa	eferenced encroachment agreement agrees to indemnify and ent of Transportation from all claims of liability for the aused by the installation of private facilities owned by the party pproval of the above-referenced encroachment agreement.			
Second Party:	Attest or Witness:			
Date:				

Published by NCDOT Utilities Unit 7/17/2017 Separate Form to be signed by each property owner affected by the installation.

Clear - Zone Table

TABLE 3.1 (Cont'd)

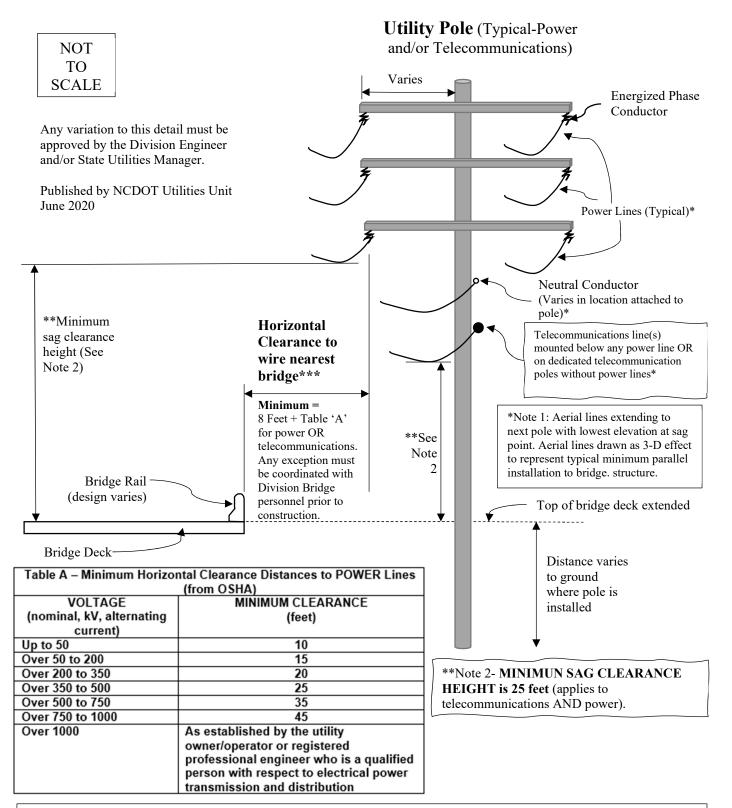
[U.S. Customary Units]

DESIGN DESIGN		FORESLOPES		BACKSLOPES			
SPEED	ADT	IV:6H or flatter	1V:5H TO 1V:4H	1V:3H	1V:3H	1V:5H TO 1V:4H	IV:6H or flatter
40 mph	UNDER 750	7 – 10	7-10	**	7 - 10	7 - 10	7-10
or	750 - 1500	10 - 12	12 – 14	**	10 – 12	10-12	10-12
less	1500 - 6000	12 - 14	14-16	••	12 - 14	12 – 14	12 - 14
	OVER 6000	14-16 .	16-18	••	14 – 16	14-16	14-16
45-50	UNDER 750	10-12	12 – 14	**	8 – 10	8 - 10	10-12
mph	750 - 1500	14 – 16	16-20	**	10 - 12	12-14	14-16
,700 manual 2000	1500 - 6000	16 - 18	20 – 26	**	12 - 14	14-16	16-18
	OVER 6000	20 - 22	24 - 28	**	14 – 16	18-20	20 - 22
55 mph	UNDER 750	12 – 14	14 – 18	**	8 - 10	10-12	10 - 12
	750 - 1500	16 - 18	20 – 24	**	10 - 12	14-16	16-18
	1500 - 6000	20 - 22	24 - 30	**	14 – 16	16 - 18	20 - 22
	OVER 6000	22 - 24	26 - 32 *	**	16 – 18	20-22	22 - 24
60 mph	UNDER 750	16-18	20 – 24	**	10 – 12	12 – 14	14 – 16
	750 1500	20 - 24	26 - 32 *	**	12 14	16 - 18	20-22
	1500 - 6000	26 - 30	32 - 40 *	**	14 – 18	18 - 22	24 - 26
	OVER 6000	30 - 32 *	36 - 44 *	**	20 - 22	24 – 26	26-28
65-70 mph	UNDER 750	18 - 20	20 - 26	**	10-12	14-16	14-16
	750 - 1500	24 - 26	28 - 36 *	**	12 – 16	18 – 20	20-22
	1500 - 6000	28 - 32 *	34 - 42 *	**	16-20	22 - 24	26-28
	OVER 6000	30 - 34 *	38 - 46 *	**	22 - 24	26 - 30	28-30

^{*} Where a site specific investigation indicates a high probability of continuing crashes, or such occurrences are indicated by crash history, the designer may provide clear-zone distances greater than the clear-zone shown in Table 3.1. Clear zones may be limited to 30 ft for practicality and to provide a consistent roadway template if previous experience with similar projects or designs indicates satisfactory performance.

^{**} Since recovery is less likely on the unshielded, traversable 1V:3H slopes, fixed objects should not be present in the vicinity of the toe of these slopes. Recovery of high-speed vehicles that encroach beyond the edge of the shoulder may be expected to occur beyond the toe of slope. Determination of the width of the recovery area at the toe of slope should take into consideration right-of-way availability, environmental concerns, economic factors, safety needs, and crash histories. Also, the distance between the edge of the through traveled lane and the beginning of the IV:3H slope should influence the recovery area provided at the toe of slope. While the application may be limited by several factors, the foreslope parameters which may enter into determining a maximum desirable recovery area are illustrated in Figure 3.2.

NCDOT Required Clearances for Aerial Installations Near Bridge Structures



***Note 3: HORIZONTAL CLEARANCE EXCEPTION. If vertical sag clearance height for power above bridge deck is \geq 45 feet AND voltage is \leq 350kV, then Minimum Horizontal Clearance may be reduced to 3 feet. Any telecommunications attachment to power pole allowed in this exception must have a minimum 25 feet sag clearance height above bridge deck.

ROUTE	SR-1157, SR-1139	_ PROJECT	Old Charlotte Rd 12" WL Replacement	COUNTY OF	STATE OF NORTH CAROLINA Cabarrus
			(CoC: 2023-042)		
DEF	PARTMENT OF TRANS	SPORTATION	F	RIGHT OF WAY	ENCROACHMENT AGREEMENT
	-AND- City of Concor	d		PRIMARY A	ND SECONDARY HIGHWAYS
	P.O. Box 308, NC 2802	6-0308			
			ity of Concord		party of the second part,
					party of the booking party
			WITNESSET	п	
1	THAT WHEREAS, the	party of the sec	ond part desires to encroad	ch on the right o	of way of the public road designated as
Route(s)	SR-1157, SR-1139		, located	from a point	approximately 500 feet North of the
					of SR-1157 and SR-1175 (Dogwood Pk)
with the	construction and/or ere	ction of: 1455	LF of 12" DIP and HDPE V	Vaterline with a	ssociated long and short side services
along Si	R-1157 and SR-1139. V	Vaterline from 5	STA 0+00 to STA 12+30 to	be replaced in	place of existing 12" WL,

WHERAS, it is to the material advantage of the party of the second part to effect this encroachment, and the party of the first part in the exercise of authority conferred upon it by statute, is willing to permit the encroachment within the limits of the right of way as indicated, subject to the conditions of this agreement;

Waterline from STA 12+30 to 14+55 to be replaced within NDOT R/W outside of the pavement area as shown.

NOW, THEREFORE, IT IS AGREED that the party of the first part hereby grants to the party of the second part the right and privilege to make this encroachment as shown on attached plan sheet(s), specifications and special provisions which are made a part hereof upon the following conditions, to wit:

That the installation, operation, and maintenance of the above described facility will be accomplished in accordance with the party of the first part's latest <a href="https://linearchain.org/linearchain.or

That the said party of the second part binds and obligates himself to install and maintain the encroaching facility in such safe and proper condition that it will not interfere with or endanger travel upon said highway, nor obstruct nor interfere with the proper maintenance thereof, to reimburse the party of the first part for the cost incurred for any repairs or maintenance to its roadways and structures necessary due to the installation and existence of the facilities of the party of the second part, and if at any time the party of the first part shall require the removal of or changes in the location of the said facilities, that the said party of the second part binds himself, his successors and assigns, to promptly remove or after the said facilities, in order to conform to the said requirement, without any cost to the party of the first part.

That the party of the second part agrees to provide during construction and any subsequent maintenance proper signs, signal lights, flagmen and other warning devices for the protection of traffic in conformance with the latest Manual on Uniform Traffic Control Devices for Streets and Highways and Amendments or Supplements thereto. Information as to the above rules and regulations may be obtained from the Division Engineer of the party of the first part.

That the party of the second part hereby agrees to Indemnify and save harmless the party of the first part from all damages and claims for damage that may arise by reason of the installation and maintenance of this encreachment.

That the party of the second part agrees to restore all areas disturbed during installation and maintenance to the satisfaction of the Division Engineer of the party of the first part. The party of the second part agrees to exercise every reasonable precaution during construction and maintenance to prevent eroding of soil; silting or pollution of rivers, streams, takes, reservoirs, other water impoundments, ground surfaces or other property; or pollution of the air. There shall be compliance with applicable rules and regulations of the North Carolina Division of Environmental Management, North Carolina Sedimentation Control Commission, and with ordinances and regulations of various counties, municipalities and other official agencies relating to pollution prevention and control. When any installation or maintenance operation disturbs the ground surface and existing ground cover, the party of the second part agrees to remove and replace the sod or otherwise reestablish the grass cover to meet the satisfaction of the Division Engineer of the party of the first part.

That the party of the second part agrees to assume the actual cost of any inspection of the work considered to be necessary by the Division Engineer of the party of the first part.

That the party of the second part agrees to have available at the construction site, at all times during construction, a copy of this agreement showing evidence of approval by the party of the first part. The party of the first part reserves the right to stop all work unless evidence of approval can be shown.

Provided the work contained in this agreement is being performed on a completed highway open to traffic; the party of the second part agrees to give written notice to the Division Engineer of the party of the first part when all work contained herein has been completed. Unless specifically requested by the party of the first part, written notice of completion of work on highway projects under construction will not be required.

That in the case of noncompliance with the terms of this agreement by the party of the second part, the party of the first part reserves the right to stop all work until the facility has been brought into compliance or removed from the right of way at no cost to the party of the first part.

That it is agreed by both parties that this agreement shall become void if actual construction of the work contemplated herein is not begun within one (1) year from the date of authorization by the party of the first part unless written waiver is secured by the party of the second part from the party of the first part.

During the performance of this contract, the second party, for itself, its assignees and successors in interest (hereinafter referred to as the "contractor"), agrees as follows:


- a. <u>Compliance with Regulations</u>: The contractor shall comply with the Regulations relative to nondiscrimination in Federally-assisted programs of the U. S. Department of Transportation, Title 49, Code of Federal Regulations, Part 21, as they may be amended from time to time, (hereinafter referred to as the Regulations), which are herein incorporated by reference and made a part of this contract.
- b. <u>Nondiscrimination</u>: The contractor, with regard to the work performed by it during the contract, shall not discriminate on the grounds of race, color, or national origin in the selection and retention of subcontractors, including procurements of materials

and leases of equipment. The contractor shall not participate either directly or indirectly in the discrimination prohibited by Section 21.5 of the Regulations, including employment practices when the contract covers a program set forth in Appendix B of the Regulations.

- Solicitations for Subcontracts, including Procurements of Materials and Equipment: In all solicitations either by competitive bidding or negotiation made by the contractor for work to be performed under a subcontract, including procurements of materials or leases of equipment, each potential subcontractor or supplier shall be notified by the contractor of the contractor's obligations under this contract and the Regulations relative to nondiscrimination on the grounds of race, color, or
- Information and Reports: The contractor shall provide all information and reports required by the Regulations, or directives issued pursuant thereto, and shall permit access to its books, records, accounts, other sources of Information, and its facilities as may be determined by the Department of Transportation or the Federal Highway Administration to be pertinent to ascertain compliance with such Regulations or directives. Where any information required of a contractor is in the exclusive possession of another who fails or refuses to furnish this information, the contractor shall so certify to the Department of Transportation, or the Federal Highway Administration as appropriate, and shall set forth what efforts it has made to obtain the information
- Senctions for Noncompliance: In the event of the contractor's noncompliance with the nondiscrimination provisions of this contract, the Department of Transportation shall impose such contract senctions as it or the Federal Highway Administration may determine to be appropriate, including, but not limited to,
- (1) withholding of payments to the contractor under the contract until the contractor compiles, and/or
- (2) cancellation, termination or suspension of the contract, in whole or in part.
- Incorporation of Provisions: The contractor shall include the provisions of paragraphs "a" through "f" in every subcontract, including procurements of materials and leases of equipment, unless exempt by the Regulations, or directives issued pursuant thereto. The contractor shall take such action with respect to any subcontract or procurement as the Department of Transportation or the Federal Highway Administration may direct as a means of enforcing such provisions including sanctions for noncompliance: Provided, however, that, in the event a contractor becomes involved in, or is threatened with, litigation with a subcontractor or supplier as a result of such direction, the contractor may request the Department of Transportation to enter into such litigation to protect the Interests of the State, and, in addition, the contractor may request the United States to enter into such litigation to protect the interests of the United States.

R/W (161): Party of the Second Part certifies that this agreement is true and accurate copy of the form RW (161) incorporating all revisions to date.

IN WITNESS WHEREOF, each of the parties to this agreement has caused the same to be executed the day and year first above written.



the corporation or municipality shall be typed above the name, and title of all persons signing the agreement should be typed directly When the applicant is not a corporation, then his signature must be witnessed by one person. The address should be included in this agreement and the names of all persons signing the agreement should be typed directly below their signature.

This agreement must be accompanied, in the form of an attachment, by plans or drawings showing the following applicable information:

- All roadways and ramps.
 Right of way lines and where applicable, the control of access lines. 2 Location of the existing and/or proposed encroachment.
- Length, size and type of encroachment.
- Method of Installation.
- Dimensions showing the distance from the encroachment to edge of pavement, shoulders, etc.
- Location by highway survey station number. If station number cannot be obtained, location should be shown by distance from some identifiable point, such as a bridge, road, intersection, etc. (To assist in preparation of the encroachment plan, the Department's roadway plans may be seen at the various Highway Division Offices, or at the Raleigh office.)
- Drainage structures or bridges if effected by encroachment (show vertical and horizontal dimensions from encroachment to nearest part of structure).
- Method of attachment to drainage structures or bridges.
- 10. Manhole design.
- On underground utilities, the depth of bury under all traveled lanes, shoulders, ditches, sidewalks, etc.
- 12
- Length, size and type of encasement where required.

 On underground crossings, notation as to method of crossing boring and jacking, open cut, etc. 13.
- Location of vents

GENERAL REQUIREMENTS

- Any attachment to a bridge or other drainage structure must be approved by the State Utilities Manager in Raleigh prior to submission of encroachment agreement to the Division Engineer.

 All crossings should be as near as possible normal to the centerline of the highway. 1.
- Minimum vertical clearances of overhead wires and cables above all roadways must conform to clearances set out in the 3. National Electric Safety Code.
- Encasements shall extend from ditch line to ditch line in cut sections and 5' beyond toe of slopes in fill sections.
- All vents should be extended to the right of way line or as otherwise required by the Department.

 All pipe encasements as to material and strength shall meet the standards and specifications of the Department.
- Any special provisions or specifications as to the performance of the work or the method of construction that may be required by the Department must be shown on a separate sheet attached to encroachment agreement provided that such information cannot be shown on plans or drawings.
- The Department's Division Engineer should be given notice by the applicant prior to actual starting of installation included in this A agreement.